Full School Opening September 2020- Infection Control COVID-19 General Risk Assessment Form

All schools are advised to note the issues and suggested control measures in this document and then add detail specific to their school. Name and Address of the School –

Current Number of Staff Employed-	Name of Person Completing the Risk Assessment-	Date of assessment – September 2020
Current Number of Pupils on Role-	Review Dates-	
Consultation -The Covid-19 Risk Assessment a	and associated COVID Policy has been shared with the Governing	Body and Staff members. The
Governing body of the school are to be infor	med of staff members and Parent/Carers concerns.	
Communication -The Covid-19 Risk Assessme	nt and associated COVID Policy has been shared with the whole s	staff team.
	taff and to comply with the current <u>Guidance for full opening: scho</u> xecutive (HSE) a copy of this risk assessment has been placed or	
	xecutive (HSE) a copy of this risk assessment has been placed or	
ensure compliance with the <u>Health and Safety E</u> Persons covered by this assessment – The School Co	xecutive (HSE) a copy of this risk assessment has been placed or mmunity	n the school website.

H&S Manual	Form	Version	Issue Date	Next Review	Page
School BJ	COVID-19 Risk	1.3	Sept 2020	July 2023	1/61
	Assessment				

RISK RATING	1	Likelihood					
		Probable	Possible	Remote			
		Occurs repeatedly, to be expected or	Could occur sometime or effect a few	Unlikely to occur or not many people			
		could affect large number of people	people	to be affected			
	Major	High	High	Medium			
Impact	Major injury, permanent disability or ill-health						
	Severe	High	Medium	Low			
	Injury requiring medical treatment	-					
	Minor	Medium	Low	Low			
	First aid treatment						

In relation to working in schools, whilst it is not possible to ensure a totally risk-free environment, the Office of National Statistics' analysis on <u>coronavirus (COVID-19) related deaths linked to occupations</u> suggests that staff in educational settings tend not to be at any greater risk from the disease than many other occupations. There is no evidence that children transmit the disease any more than adults.

The school are following the guidance <u>Guidance for full opening: schools</u> and where applicable <u>guidance for Early Years</u>, <u>Further Education Colleges</u> and <u>Special Schools</u>.

Public Health England advice systems of controls to minimize coronavirus (COVID-19) risks in school environments;

1) Minimise contact with individuals who are unwell by ensuring that those who have coronavirus (COVID-19) symptoms, or who have someone in their household who does, do not attend school.

- 2) Where recommended, use of face coverings in schools.
- 3) Clean hands thoroughly more often than usual.
- 4) Ensure good respiratory hygiene by promoting the 'catch it, bin it, kill it' approach.
- 5) Introduce enhanced cleaning, including cleaning frequently touched surfaces often, using standard products such as detergents and bleach.
- 6) Minimise contact between individuals and maintain social distancing wherever possible-Schools put in place measures that suit their circumstances.
- 7) Where necessary, wear appropriate personal protective equipment (PPE)-Where need identified.
- Response to any infection
- 8) Engage with the <u>NHS Test and Trace</u> process-Where need identified.

H&S Manual	Form	Version	Issue Date	Next Review	Page
School BJ	COVID-19 Risk	1.3	Sept 2020	July 2023	2/61
	Assessment				

9) Manage confirmed cases of coronavirus (COVID-19) amongst the school community-Schools have been provided with guidance from DCC

10) Contain any outbreak by following local health protection team advice-Where need identified.

Durham County Council (DCC) have produced two documents to support schools in their decision making in relation to COVID-19; <u>Child/staff develops</u> symptoms in school/setting (Appendix 1) and <u>Schools/Education settings COVID-19 reporting process</u> (Appendix 2).DCC HR colleagues have produced a flow diagram for schools to follow-<u>Employee testing and isolation requirements</u>.

Where need identified Schools can contact the dedicated advice service introduced by Public Health England (PHE) and delivered by the NHS Business Services Authority. This can be reached by calling the DfE Helpline on 0800 046 8687 and selecting option 1 for advice.

Schools are following Public Health England guidance for <u>COVID-19: cleaning of non-healthcare settings guidance</u>. DCC have produced a cleaning checklist for schools to utilize.

Durham has recently been placed on a local lockdown and the school have considered the guidance produced for the North East in relation to this risk assessment.

For further advice and support contact the Children & Young People's/Adult & Health Services ,Health and Safety Team -<u>hsteam@durham.gov.uk</u> and 03000 263430.The Health and Safety Team have placed all relevant documents in a <u>COVID-19 file</u> on their Extranet page.

All relevant guidance contained in this document is subject to updates as required.

Hazards / issue	Risk rating H/M/L (before)	Controls already in place		Furthe	er Action required		Risk Rating H/M/L (after)	By Whom & When		
1.Staff and Pupils and	the wider s	chool community								
	М	Registers are taken each day of pupils' present.Staff arrive on site prior to the start of the		to follow the usu sickness absence		for	L	Head teacher On Going	-	
COVID-19 transmission within households		school day and report to the identified member of the SLT.		- Where pupils/staff are absent and the school do not receive a phone call from				SLT/ Attendance		
		- Pupils are met each day at the identified entrance for their class by a staff member. Staff maintain social distancing.			or staff members, the ct them to ascertain t absence.			Officer-As required		
			H	&S Manual	Form	Version	Issue Date	Next Review	Pa	age
			So	chool BJ	COVID-19 Risk Assessment	1.3	Sept 2020	July 2023	3/	61

Hazards / issue	Risk rating H/M/L (before)	Controls already in place	Further Action required	Risk Rating H/M/L (after)	By Whom & When
		 Parents will not be permitted into the school building. Sickness absence procedures in place for Staff and Pupils. 	 Parents/Carers and Staff advised to report to the school any symptoms of COVID 19 that they or their household may have. 		Parents/ Carers and Staff-On going.
		 Pupils are kept in consistent bubbles/groups within their year groups, where possible. Durham County Council (DCC) are working with partner agencies, trade unions and 	- Head teacher to remind parents/carers via newsletters/home school communication links that where pupils or a member of their household displays symptoms of the coronavirus,		Head teacher- On Going.
		 updating schools with relevant information. Public Health England (PHE) have stated that routinely taking the temperature of pupils is <u>not</u> recommended as this is an unreliable method for identifying coronavirus (COVID-19). Staff are aware to report to their SLT if they present with symptoms of COVID- 	 they are to follow the Guidance for households with possible coronavirus infection.and engage in the NHST Test and Trace procedure. Head teacher to remind staff if they or a member of their household displays symptoms of the coronavirus, they are to follow the Guidance for households with possible coronavirus 		Head teacher- On going.
		 19/Test positive. The school will follow the DCC guidance detailed in <u>Child/staff develops</u> symptoms in school/setting (Appendix 1) and <u>Schools/Education settings COVID-19</u> reporting process (Appendix 2). The school have advised staff and parents/carers that they will need to be ready and willing to; 	 infection. Headteachers are to ensure that communication links are in place for parents/carers to contact the school outside of normal school hours e.g. e-mail. Communication links need to be monitored outside of school hours so that appropriate action can be taken in the event of a positive case being reported. 		Head teacher- On going
		 Book a test if they are displaying symptoms. Staff and pupils <u>DO NOT</u> come into the school if they have symptoms of COVID-19 and <u>WILL BE</u> sent home to self-isolate if they 	 Parents/Carers and Staff members are reminded that testing for COVID-19 is available to everyone presenting symptoms of COVID-19, whatever their age. Testing is available through the NHS. 		Head teacher- On going
		develop them in school. The school are aware that all children can be tested, including children under 5, but children aged 11 and under will need to be helped by their Parents/Carers if using a home testing kit - <u>Self-isolate</u> if they have been in close	 Pupils or Staff member displaying symptoms will be advised to self-isolate and will not be permitted into school and advised to book an <u>NHS Test</u> Members of the pupil/staff members household<u>also</u> need to self-isolate for 14 		Head teacher- On going Household

H&S Manual	Form	Version	Issue Date	Next Review	Page
School BJ	COVID-19 Risk	1.3	Sept 2020	July 2023	4/61
	Assessment				

Hazards / issue	Risk rating H/M/L (before)	Controls already in place		r Action required	Risk Rating H/M/L (after)	By Whom & When	
		contact with someone who develops coronavirus (COVID-19) symptoms or someone who tests positive for coronavirus (COVID-19) for 14 days.	days and if they symptoms book	present with COVID-19 an <u>NHS Test</u> .			
Maintaining hand and	respirator	y hygiene on the school site			l	l	
land and respiratory sygiene across the school	H	 Staff wash their hands/apply hand sanitiser with pupils at the start and end of the school day. Pupils are supervised to wash their hands or apply hand sanitiser where hand washing facilities are not available due to the number of pupils at the start of the school day Pupils taught how to wash their hands by staff members. Pupils that need support to wash their hands are supported by a member of staff. Pupils are supervised throughout the school day to wash their hands for 20 seconds by staff members. Where hand washing facilities are limited due to the number of pupils, hand sanitiser stations have been located in identified areas. around the school site Pupils are supervised when accessing the hand sanitiser. Handwashing and hand sanitiser posters located in the toilet areas and around the school site. Tissues made available in each classroom. Pupils and Staff follow the 'Catch it, Bin it, 	available conside and tissue station - Where lidded tissues can be of sack and placed - Where toilet f classroom consid flushing used tiss - Take into con within the school	acilities are close/in the deration be given to sues down the toilet. sideration other areas that are able to facilitate g. activity areas that have	e y	Staff-On going Staff-On going	
		 Kill it', guidance and avoid touching their faces, noses etc. practice followed whilst at school. Catch it, bin it, kill it posters located in 					
		•	1&S Manual	Form Vers	ion Issue Date	Next Review	٦
			School BJ	COVID-19 Risk 1.3	Sept 2020	July 2023	_

Hazards / issue	Risk rating H/M/L (before)	Controls already in place	Furthe	er Action required		Risk Rating H/M/L (after)	By Whom & When	
		 pupil, staff toilet areas and around the school site. Pupils taught to cough and sneeze into their elbow and away from the direction of other pupils and staff. Lidded waste bins are in place to place used tissues in. Bins are emptied at the end of the school day. Waste bins are emptied, and waste placed in the bin store at the end of the school day. Hand sanitiser station located at the main entrance for visitor use. All Visitors sanitise their hands on entering the school building. Stringent cleaning schedules in place DCC cleaning checklist in place. Toilet areas monitored throughout the school day to ensure that the supplies of hand soap and paper towels are maintained. 						
Use of face coverings on the school site	M	 Face coverings are not classified as <u>PPE</u> (personal protective equipment).Face coverings are instead largely intended to protect others, not the wearer, against the spread of infection because they cover the nose and mouth, which are the main confirmed sources of transmission of virus that causes coronavirus infection (COVID-19). -Primary Schools-Where social distancing is not possible in areas outside of classrooms between members of staff or visitors, for example in staffrooms, headteachers will have the discretion to decide whether to ask staff or visitors to wear, or agree to them wearing face coverings in these circumstances. The school holds a supply of face 	when in the class discussed with the -Consideration m and pupils under -Agencies that su discuss with the of face coverings prior to attending Use of face cover environment; -The School sho removing face cover	erings in the school uld have a process fo	staff ns. buld earing site	L	Head teacher On going Staff-On going External agencies-As required Head teacher Immediate	
		11.3	USE face coverin	gs arrive at school, a Form	nd Version	Issue Date	Next Review	F
			chool BJ	COVID-19 Risk	1.3	Sept 2020	July 2023	6

Hazards / issue	Risk rating H/M/L (before)	Controls already in place	Further Action requ		Risk Rating H/M/L (after)	By Whom & When
		coverings and where need identified issued to pupils and visitors.	 when face coverings are worn certain circumstances. This p be communicated clearly to p staff. Safe wearing of face coverin cleaning of hands before and touching. When not in use face coverin stored away between uses w in a sealable plastic bag. Pupils to be instructed not to front of their face covering du when removing it and they m temporary face coverings in a waste bin (not recycling bin) or reusable face coverings in a provide their hands/apply hand 	brocess should bupils and ags requires l after after after be touch the uring use or ust dispose of a 'black bag' or place plastic bag n, and then		
3.Symptoms of COVID-	-19 in the s	chool community				
	-19 in the s	 Staff are aware of the procedure they are to follow if they are absent from work SLT monitor staff sickness absence and ensure that cover is provided where need identified. SLT ensure pupils are supervised throughout the school day and are monitored for the symptoms of the coronavirus throughout the school day. Pupils are aware to report to a member of staff if they are feeling unwell during the school day. 	-Trends identified and where identified reported to DCC Pu Team via COVID-19 Education reporting tool -Deep clean of areas of the s affected staff are based and of procedures reviewed.	need ublic Health on settings	L	Head teacher- On going
3.Symptoms of COVID		 Staff are aware of the procedure they are to follow if they are absent from work SLT monitor staff sickness absence and ensure that cover is provided where need identified. SLT ensure pupils are supervised throughout the school day and are monitored for the symptoms of the coronavirus throughout the school day. Pupils are aware to report to a member of staff if they are feeling unwell during the school day. 	identified reported to DCC Pu Team via COVID-19 <u>Education</u> <u>reporting tool</u> -Deep clean of areas of the s affected staff are based and of	need ublic Health on settings school that cleaning	L	

Hazards / issue	Risk rating H/M/L (before)	Controls already in place	Further Action required	Risk Rating H/M/L (after)	By Whom & When
		- Where need identified the school will follow the DCC guidance detailed in <u>Child/staff develops symptoms in</u> <u>school/setting</u> (Appendix 1) and <u>Schools/Education settings COVID-19</u> <u>reporting process</u> (Appendix 2).			
Pupil/Staff develops symptoms in school/setting	H	 Staff are aware of the symptoms of COVID- 19-The main symptoms of coronavirus are: Staff are able to access a test via DCC - Appendix 3. a high temperature – this means you feel hot to touch on your chest or back (you do not need to measure your temperature) a new, continuous cough – this means coughing a lot for more than an hour, or 3 or more coughing episodes in 24 hours (if you usually have a cough, it may be worse than usual) a loss or change to your sense of smell or taste – this means you've noticed you cannot smell or taste anything, or things smell or taste different to normal. DCC are coordinating testing for staff members and their families <u>Head teachers to</u> <u>refer to the guidance schools what to do</u> flowchart Send home the pupil/staff member and request staff member/parent/carer <u>arrange</u> testing. The school understands the NHS Test and Trace process. Advise parent/carer/staff member that household members self-isolate until results come back - pupil/staff 10 days, household 14 days. Head teachers follow the DCC guidance detailed in Child/staff develops symptoms in school/setting (Appendix 1) and 	 Trends identified and where need identified reported to DCC Public Health Team via COVID-19 Education settings reporting tool Parents/Carers collecting unwell pupils are reminded of the guidance to follow. Consider having a pre-printed information slip to give to Parents/Carers and members of Staff if they present with COVID-19 symptoms with relevant information/guidance to follow. Parents/Carers to be reminded that if their child tests positive they will be asked to provide details of anyone they have been in close contact with by NHS Test and Trace. Remote education to be made available to pupils not attending the school. Head teachers to make staff members aware of the process to follow <u>outside of school hours</u>Appendix 3. Staff and pupil sickness absence monitored, and trends identified and where need identified bubble sizes reviewed. The school has received 10 postal testing kits, where need identified testing kit issued at the Head teachers' discretion. Additional testing kits can be re-ordered as required. 	L	Head teacher- On going Head teacher- On going

H&S Manual	Form	Version	Issue Date	Next Review	Page
School BJ	COVID-19 Risk	1.3	Sept 2020	July 2023	8/61
	Assessment				

Hazards / issue	Risk rating H/M/L (before) Controls already in place Further Action required		Risk Rating H/M/L (after)	By Whom & When	
		Schools/Education settings COVID-19 reporting process (Appendix 2).			
Isolating Staff/Pupils during the school day	Η	 Head teachers follow the DCC guidance detailed in Child/staff develops symptoms in school/setting (Appendix 1) If a pupil/member of staff are awaiting collection, they should be moved, if possible, to a secure room where they can be isolated behind a closed door, depending on the age and needs of the pupil, with appropriate adult supervision if required. Windows are opened for ventilation. Where it is not possible to isolate Staff/Pupils, they are to be moved to an area which is at least 2 metres away from pupils and staff. Where supervision or comfort has to be provided PPE is to be worn safe working in education, childcare and children's social care settings, including the use of personal protective equipment (PPE) guidance. Where Staff /Pupils need to use toilet facilities a separate toilet is to be accessed if possible. Following access to the toilet area, the area is cleaned and disinfected using standard cleaning products before being used by anyone else. Staff who have helped a Pupil/Staff member presenting COVID-19 symptom and any pupils who have been in close contact with them DO NOT need to go home to self-isolate 	 Staff members to be assessed as to whether they are fit enough to drive them selves' home. If they are not fit to drive their next of kin are to be contacted. If Staff who provided support to the pupil/staff member develop symptoms themselves (in which case, they should arrange a test) or if the symptomatic Pupil /Staff member subsequently tests positive they should request a test. Staff are aware that they may be contacted by NHS Test and Trace. Following any contact with someone who is unwell Staff/Pupils must wash their hands thoroughly for 20 seconds with soap and running water or use hand sanitiser. The area around the person with symptoms must be cleaned with normal household bleach after they have left the room to reduce the risk of passing the infection on to other people the guidance COVID-19: cleaning of non-healthcare settings guidance.is to be followed. Waste is to be double bagged and stored securely for at least 48hrs away from normal waste. 	Μ	SLT-As required Staff-As required Staff/Pupils as required Staff-As required Staff-As required

H&S Manual	Form	Version	Issue Date	Next Review	Page
School BJ	COVID-19 Risk	1.3	Sept 2020	July 2023	9/61
	Assessment				

Hazards / issue	Risk rating H/M/L (before)	Controls already in place	Further Action required	Risk Rating H/M/L (after)	By Whom & When
Pupil/Staff member with symptoms testing negative for COVID-19		 Head teachers to follow the guidance detailed in Head teachers follow the DCC guidance detailed in <u>Child/staff develops</u> symptoms in school/setting (Appendix 1) Negative: Child/staff may return if the <u>NHS</u> criteria has been met Household can stop self-isolating follow <u>NHS guidance on your test result</u> 	 The school will ask Parents/Carers and Staff to inform them immediately of the results of a COVID-19 test. Headteachers are to ensure that communication links are in place for parents/carers to contact the school outside of normal school hours e.g. e-mail. Communication links need to be monitored outside of school hours so that appropriate action can be taken in the event of a positive case being reported. 	L	Head teacher- On going
4.Managing a staff mem Staff/Pupil or family member tests positive for COVID-19	ber/ pupil	 positive case - Head teachers report the confirmed case to the <u>COVID-19 Education settings</u> reporting tool. -Head teachers follow the DCC guidance detailed in <u>Child/staff develops symptoms</u> in school/setting (Appendix 1) -Schools/Education settings COVID-19 reporting process (Appendix 2). - EYFS-Notify Ofsted and report the confirmed case to The Health Protection Agency team will contact schools directly if they become aware that someone who has tested positive for coronavirus (COVID-19) attended the school 	 Schools should ask parents/carers and Staff to inform them immediately of the results of a test: If schools have two or more confirmed cases within 14 days, or an overall rise in sickness absence where coronavirus (COVID-19) is suspected, they may have an outbreak, and must continue to work with their local health protection team who will be able to advise if additional action is required. Parents and carers to be reminded that that they should not attempt to book a test if their child does not present with COVID- 19 symptoms. The school has received 10 postal testing kits, where need identified testing kit issued at the Head teachers' discretion 	L	Head teacher- On going
		 as identified by NHS Test and Trace. If a Pupil or member of Staff tests 	- Remote education to be made available to pupils not attending the school.		

H&S Manual	Form	Version	Issue Date	Next Review	Page
School BJ	COVID-19 Risk Assessment	1.3	Sept 2020	July 2023	10/61
	Assessment				

Hazards / issue	Risk rating H/M/L (before)	Controls already in place	Further Action required	Risk Rating H/M/L (after)	By Whom & When
		 positive, they are instructed to follow the <u>'stay</u> at home: guidance for households with possible or confirmed coronavirus (COVID-19) infection' and must continue to self-isolate for at least 10 days from the onset of their symptoms and then return to school only if they do not have symptoms other than cough or loss of sense of smell/taste. This is because a cough or anosmia can last for several weeks once the infection has gone. The 10 -day period starts from the day when they first became ill. If they still have a high temperature, they should keep self-isolating until their temperature returns to normal. If a member of Staffs/Pupils household tests positive the Pupil/Staff member must self-isolate for the full 14 days. Sickness absence is monitored for Staff and Pupils at the school. All sickness absences are recorded. Where need identified the school will access the COVID-19 Education settings reporting tool 			
Managing a Positive case of COVID-19-Ensuring all staff and pupils are safe.	H	 DCC have produced a flow diagram for all DCC schools to follow in the event of a confirmed case of COVID-19 The school will access the COVID-19 Education settings reporting tool -Appendix (COVID-19). Schools can also contact the dedicated advice service introduced by Public Health England (PHE) and delivered by the NHS Business Services Authority. This can be reached by calling the DfE Helpline on 0800 046 8687 and selecting option 1 for advice on the action to take in response to a positive case. 	 Headteachers are to ensure that communication links are in place for parents/carers to contact the school outside of normal school hours e.g. e-mail. Communication links need to be monitored outside of school hours so that appropriate action can be taken in the event of a positive case being reported. Schools must send home those people who have been in close contact with the person who has tested positive, advising them to self-isolate for 14 days since they were last in close contact with that person 		Head teacher

H&S Manual	Form	Version	Issue Date	Next Review	Page
School BJ	COVID-19 Risk	1.3	Sept 2020	July 2023	11/61
	Assessment				

Hazards / issue	H/M/L (before)		Risk Rating H/M/L (after)	By Whom & When	
		 The advice service will carry out a rapid risk assessment to confirm who has been in close contact with the person during the period that they were infectious, and ensure they are asked to self-isolate. The Health Protection Team will contact schools directly if they become aware that someone who has tested positive for coronavirus (COVID-19) attended the school /works at the school– as identified by <u>NHS</u> Test and Trace. Where need identified The Health Protection Team will carry out a rapid risk assessment to confirm who has been in close contact with the person during the period that they were infectious, and ensure they are asked to self-isolate. 	 when they were infectious. Close contact means: Direct close contacts - face to face contact with an infected individual for any length of time, within 1 metre, including being coughed on, a face to face conversation, or unprotected physical contact (skin-to-skin) Proximity contacts - extended close contact (within 1 to 2 metres for more than 15 minutes) with an infected individual Travelling in a small vehicle, like a car, with an infected person Parents and carers to be reminded that that they should not attempt to book a test if their child does not present with COVID-19 symptoms. 		
The Local Community placed on lockdown	Μ	 The school will be guided by Durham County Council (DCC) in the event of a local lockdown. DCC will follow guidance detailed in - <u>COVID-19 contain framework: a guide for</u> <u>local decision-makers</u> The school are aware that a local lockdown is in place in Durham. The Head teacher has read the local guidance available-<u>North East of England:</u> <u>local restrictions</u> and has identified activities that the school carries out which are included in the guidance and has taken the appropriate action. Where need identified the school will work 	 In areas where local restrictions are in place, face coverings should be worn by adults and pupils (in years 7 and above) in areas outside classrooms when moving around communal areas where social distancing is difficult to maintain such as corridors unless they are exempt. Where need has been identified Head teacher/SLT to develop remote education so that it is integrated into school curriculum planning: should such an event occur. Follow the guidance provided by the Health Protection Team. 	L	Head teacher

H&S Manual	Form	Version	Issue Date	Next Review	Page
School BJ	COVID-19 Risk Assessment	1.3	Sept 2020	July 2023	12/61

Hazards / issue	Risk rating H/M/L (before)	Controls already in place	Further Action required	Risk Rating H/M/L (after)	By Whom & When
		with the Health Protection Team.			
5.Staff and Pupils acce	ssing vehi	cles to travel to and from the school.			
Fransport on and off the school site.	M	 Pupils on dedicated school services do not mix with the general public on those journeys and tend to be consistent. This means that the advice for passengers on public transport to adopt a social distance of two metres from people outside their household or support bubble, or a 'one metre plus' approach where this is not possible, will not apply from the autumn term on dedicated transport. Records maintained of all pupils who travel on dedicated transport. Where possible pupils should sit in the same seat when accessing dedicated transport. Where need identified the school will liaise with DCC Integrated Transport Team. Where need identified pupils will be met by staff members who will be supporting them during the school day at the identified drop off/pick up points on the school site. Pupils closest to the driver will get off the vehicle first, ensuring social distancing where possible. Staff working with specific pupils/groups of pupils will support pupils where need identified. Social distancing, where possible will be maintained by staff members. Where face to face support is needed, this is limited to 15 minutes. 	 Where possible Parent/Carers to Transport pupils to and from school. Pupils and Parents/Carers will be made aware of the instructions to follow to ensure the safety of the transport driver and pupils when accessing the vehicle; Consider advising the use of face coverings for pupils over the age of 11, where appropriate, for example, if they are likely to come into very close contact with people outside of their group or who they do not normally meet. Parents/Carers are to ensure that pupils are to wash their hands for <u>20</u> <u>seconds</u> prior to leaving their home. Pupils not able to wash their hands/apply hand sanitizer are to be supported by Parents/Carers to wash their hands prior to leaving for school. The school are to <u>ensure</u> that all pupils are met at the identified drop off points at the school. The school are to ensure that all pupils are supervised when accessing transport vehicles at the end of the school day. DCC Integrated Transport team to be made aware of challenging behaviours that pupils may exhibit, which may put themselves or the driver at risk. 	L	Parents/ Carers-On going Parents/ Carers-On going Staff-On going Transport/ School- On completion School- Immediate

H&S Manual	Form	Version	Issue Date	Next Review	Page
School BJ	COVID-19 Risk	1.3	Sept 2020	July 2023	13/61
	Assessment				

Hazards / issue	Risk rating H/M/L (before)	Controls already in place	Further Action required	Risk Rating H/M/L (after)	By Whom & When
	Н	 Staff wash their hands/apply hand sanitiser when re-entering the building. Where need identified transport, arrangements included in individual pupil risk assessments. Designated car parking area available to staff. 	- Staff and Parents/carers and pupils advised on the current guidance regarding	L	Head teacher- Immediate
Pupils /Staff independently travelling to the school site.		 Social distancing guidance to be followed when accessing/egressing from car vehicles. Bike sheds located in the open air. Bike sheds that have access doors are to be included in the cleaning schedule for the school. Pupils access the bike shed one at a time at the start and end of the school day Pupil face to face contact limited to less than 15 minutes when storing/taking bikes out of the bike shed. Demarcation floor markings in place at the entrance to the bike shed to allow for social distancing. 	 accessing public transport. Staff /Pupils to be advised to adhere to staying alert and social distancing guidance when away from the school. Where more than one bike shed is in place consider allocating bike sheds to separate key stages to reduce mixing of age ranges/bubbles. Notices in place on the bike sheds advising 1 pupil at a time to access the bike sheds. Staff presence in the outdoor areas at the start and end of the school day ensuring that pupils leave the school site by all available exits. Due to the local lockdown, in place in Durham advise staff to, try to; Share the car with the same people each time. Open windows for ventilation Travel side by side or behind other people, rather than facing them, where seating arrangements allow Consider seating arrangements to maximise distance between people in the vehicle Clean your car between journeys using 		

H&S Manual	Form	Version	Issue Date	Next Review	Page
School BJ	COVID-19 Risk	1.3	Sept 2020	July 2023	14/61
	Assessment				

Hazards / issue	Risk rating H/M/L (before)	Controls already in place		er Action required	Risk Rat H/M/L (after)	ing By Who Whei	
Staff and Pupils wearing face coverings when making their way to the school building	H	 Pupils and staff who use face coverings remove them when they arrive in the school building. Staff and Pupils instructed not to touch the front of their face covering during use or wher removing them. Staff/ Pupils must wash their hands immediately on arrival /hand sanitizer (as is the case for all pupils), dispose of temporary face coverings in a lidded bin or place a reusable face coverings in a plastic bag that is to be placed in their school bag/work bag so that they can re wear it to travel home. Staff/Pupils wash their hands again before heading to their classroom/work area. The school holds a supply of face 	you clean door h that people may - Ask the drive a <u>face covering</u> -See guidance of travelling with people - Staff and Pu start of the Autur follow when rem entering the schement	n <u>car sharing and</u> sople outside your pils advised prior to the mn term the procedure oving face coverings w	ear to	Head te	acher
		coverings and where need identified issued to pupils for transport purposes.		are suitably qualified to		Head te	acher
Use of school minibuses	н	 Thoroughly cleaned prior to the start of the Autumn term e.g. seating, seatbelts hand holds. Hand sanitiser, tissues and waste bags located in the vehicle. 	drive the vehicle				
		 School minibuses are identified in this instance as dedicated transport. Vehicle inspected prior to each use and findings recorded. 					
			H&S Manual		Version Issue		
			School BJ	COVID-19 Risk Assessment	1.3 Sept 2	.020 July 202	3

Hazards / issue	Risk rating H/M/L (before)	Controls already in place	Further Action required	Risk Rating H/M/L (after)	By Whom & When
		- Windows are opened when transporting			
		 pupils. Vehicle thoroughly cleaned after each use. 			
		- Face coverings worn by staff and pupils when accessing the school minibus. Staff are made aware of those pupils that are exempt from wearing face coverings.			
		- Records maintained of the year group/bubbles that access the minibus.			
		-Test and inspected as required.			
6.Staff/Pupil, family mer	nber who	maybe at increased risk			

H&S Manual	Form	Version	Issue Date	Next Review	Page
School BJ	COVID-19 Risk	1.3	Sept 2020	July 2023	16/61
	Assessment				

Hazards / issue	Risk rating H/M/L (before)	Controls already in place	Further Action required	Risk Rating H/M/L (after)	By Whom & When
Staff/Pupils who may otherwise be at increased risk from coronavirus (COVID-19)	H	 Some staff/pupils may have particular characteristics e.g. members of the BAME community that may put them at a comparatively increased risk from coronavirus (COVID-19), as set out in the <u>COVID-19</u>: review of disparities in risks and outcomes report. PHE have established that people from black ethnic groups are most likely to be diagnosed with COVID19, and death rates were highest among people of Black and Asian ethnic groups. Therefore, specific assessments of risks associated with BAME employees need to be undertaken and control measures introduced where appropriate in conjunction and consultation with BAME employees. People who live with those who have comparatively increased risk from coronavirus (COVID-19) can attend the workplace 	 Where need identified the Head teacher is to discuss Parent/ Carers or Staff members concerns and explain the measures the school has in place to reduce risks of COVID-19 transmitting in the school community. Head teachers are as far as practically possible to accommodate concerns raised. 	Μ	Head teacher- On Going
Staff/Pupils who are clinically vulnerable (Moderate risk) or extremely clinically vulnerable (High risk)	н	 Staff/Pupils who were clinically extremely vulnerable and received a letter advising them to shield are now advised that they can return to work from 1 August as long as they maintain social distancing. Guidance for those who are <u>clinically-vulnerable</u>, including pregnant women, is available. The Head teacher has flexibility regarding Staff members medical needs and work activities that they are able to undertake within the school. People who live with those who are clinically extremely vulnerable or clinically vulnerable can attend the workplace. 	 Where need identified-Staff individual Medical/III-Health risk assessment to be completed. Where need identified staff referred to DCC Occupational Health Service. Individual cases to be discussed with HR. Pupils EHCP's reviewed and discussions to take place with their GP's/Consultants etc. prior to them returning to school. Where health concerns still exist a multi-agency meeting to take place. 	Μ	Head teacher- As required

H&S Manual	Form	Version	Issue Date	Next Review	Page
School BJ	COVID-19 Risk	1.3	Sept 2020	July 2023	17/61
	Assessment				

Hazards / issue	Risk rating H/M/L (before)	Controls already in place	Further Action required	Risk Rating H/M/L (after)	By Whom & When
New and Expectant Mums	M	 Staff to inform the Head teacher if they are pregnant. Staff to consult with their GP and Midwife. New and Expectant mums COVID -19 risk assessment completed. Maintain 2 metre distance, if this is not possible avoid face to face contact and minimal time spent within, I metre of others. Guidance from the NHS- Pregnancy and the coronavirus and the Royal College of Obstetricians & Gynaecologists as well as the NHS Who is at Risk is followed and shared with staff members. Shielding was suspended on the 1st August 2020. 	 Member of staff to raise concerns with their midwife/GP in the first instance. Concerns to be raised with the Head teacher where need identified. Where need identified HR to be consulted. 	L	Staff member- As required Staff member- As required
New and Expectant Mums showing symptoms of COVID-19	H	 Staff are aware of the symptoms of COVID- 19. Staff instructed to follow the guidance; Stay at home (self-isolate) – do not leave your home or have visitors. Anyone you live with, and anyone in your support bubble, must also self-isolate. Book a test – get a test to check if you have coronavirus as soon as possible. Anyone you live with, and anyone in your support bubble, should also get a test if they have symptoms. Speak to your midwife or maternity team they will advise you what to do. You may need to rebook some of your pregnancy appointments or have them online, by phone or as a video consultation. 		Μ	Head teacher

H&S Manual	Form	Version	Issue Date	Next Review	Page
School BJ	COVID-19 Risk	1.3	Sept 2020	July 2023	18/61
	Assessment				

Hazards / issue	Risk rating H/M/L (before)	Controls already in place	Further Action required	Risk Rating H/M/L (after)	By Whom & When
Transmission of COVID-19 to Pupils/Staff	M	 Access to the school site is controlled, several entrance gates and entrance doors are used to allow Pupils and Parents/Carers to flow onto/off the school site/building Separate Entrance doors for each year group clearly identified. Parents advised via school communication links that only one parent/carer is permitted to drop off/pick up their child. Pupils, Parents/Carers advised to maintain social distancing when entering the school site. The start of the school day has been staggered to allow controlled access into the school building by pupils. Where possible the end of the school day to be staggered to prevent gatherings outside of the school site. Parents not permitted to enter the school building unless need is essential. Pupils are met each day at the identified entrances for their year group class by a staff member. Floor markings in place where need identified in external areas. Where a large number of pupils present on a school site coloured lanyards/button pins/ties are used to aid staff to separate bubbles. Pupils store outdoor clothing and bags in designated area. Staff store their bags in lockers, store cupboards. Those pupils with clearly named packed lunches and water bottles are to store them within a designated area of their allocated classroom. 	 Pupils, Parents/Carers to be continually reminded via school communication links to maintain social distancing when entering the school site. Staggered start times to be considered where possible introduced for Year Groups and times communicated to parents via school comms. Staggered start times to be considered where sufficient entrance doors are not available to deal with the number of pupils or vulnerable pupils accessing the school. Start times communicated to parents via school communication links and updates provided where need identified. Parents/Carers advised to leave the school site immediately once their child has entered the building. School entrances and site secured at the start of the school day. Staff, Pupils, Parents/Carers will be informed to only bring essential items not needed for that day. Staff to utilise the information available from eBug website. Coronavirus (COVID 19) guidance for educational settings poster -Parents/Carers reminded that pupils are to maintain social distancing when travelling to and from the school site. 	Μ	Staff/Head teacher-On Going

H&S Manual	Form	Version	Issue Date	Next Review	Page
School BJ	COVID-19 Risk	1.3	Sept 2020	July 2023	19/61
	Assessment				

Hazards / issue	Risk rating H/M/L (before)	Controls already in place	Furthe	r Action required	H/I	sk Rating M/L iter)	By Whom & When
		 Staff members will wipe packed lunch boxes and water bottles over with a cloth that has had anti-bacterial spray applied to it. Pupils are supervised to wash their hands or apply hand sanitiser where hand washing facilities not available at the start of the school day. Pupils taught how to wash their hands by staff members. Pupils that need support to wash their hands are supported by a member of staff. Staff wash their hands with pupils at the start of the school day. Staff and pupils presenting with symptoms at the start of the school day are isolated and taken to a separate room and next of kin/parents/carers contacted. Areas around the school site monitored by the school staff at the start and end of the school day to ensure that pupils do not group together in limited spaces. 					
9.Non school staff wor	king in the	 All Visitors/Contractors/Agency Staff and Support Agencies complete a visitor health 		lding, it is at the so	chool's		Office Staff/Head
Visitors/Contractors, Agency Staff, Volunteers and Support Agencies working in the building contracting/transmitting COVID-19		 questionnaire on arrival, including contact details. Floor markings in place at the main school reception area ensuring social distancing. Direction floor and wall signs in place around the school. Social distancing markers in place in large corridor areas. Posters/notices clearly displayed and 	 the school site. Visitors/Cont Volunteers and advised not to at are unwell. Supply Staff into the school w the COVID-19 rist 	Support Agencies ttend the school site to receive a full inc hich is to include a c	Staff, to be if they duction copy of		teacher-On going SLT-As required
		reference handwashing/hand sanitising and social distancing procedures in place at the school		ollow when working			

Hazards / issue	Risk rating H/M/L (before)	Controls already in place	Further Action required	Risk Rating H/M/L (after)	By Whom & When
		 Visitors to the school are by appointment only. Where possible Contractors to carry out activities outside of school hours. Hand sanitiser station located at the main entrance. All Visitors sanitise their hands prior to entering the school building. A register of all Visitors/Contractors /Agency Staff and Support Agencies maintained, including their contact details. Dedicated areas identified for use by Support Agencies. Where possible areas allocated to Support Agencies as close to the main entrance, to reduce movement around the building. Where agencies supporting the school, where possible it is the same member of staff each time. All visitors are accompanied when moving about the building. Parents/Carers discouraged to access the main reception area without an appointment. Main reception area spot cleaned throughout the school day. Waste bins emptied at the end of the school day. 	 Where electronic signing in systems are in place, they are to be pre-programmed to include visitor health questions and contact details Where electronic signing in screens are in use, the screen is to be cleaned after each use. Supply teachers, peripatetic teachers and/or other temporary staff can move between schools. They are responsible for ensuring that they minimize contact and maintain social distancing as possible from pupils and staff when working in school buildings. Where reception areas are open plan consideration be given to fitting Perspex screens. Visitors/Contractors, Agency Staff, Volunteers and Support Agencies to be made aware if they have been in close contact with a positive COVID case in the school environment. Volunteers and Support Agencies are to keep a register of the pupils that they have seen when on site. This information is to be handed to the office staff prior to them leaving the school site. Visitors/Contractors, Agency Staff, Volunteers and Support Agencies are to inform the school site. 		
Parent Visitors	Н	 Schools are encouraged to avoid visitors entering their premises where possible. For new admissions virtual tours should be considered. If visits are required in person settings should consider ensuring face coverings are 			

H&S Manual	Form	Version	Issue Date	Next Review	Page
School BJ	COVID-19 Risk Assessment	1.3	Sept 2020	July 2023	21/61

Hazards / issue	Risk rating H/M/L (before)	Controls already in place	Furthe	Further Action required			By Whom & When	
		 worn, regular handwashing and holding visits after hours if possible. Parents are attending the school site they should be notified of the system of controls, their responsibilities during the visit and how to maintain social distancing. For parents entering a setting to help childrer settle in, face coverings should be worn, they should stay for a limited time only (no more than an hour), avoid close contact with other children and ensure they are aware of the protective measures in writing. Parents to complete the visitor questionnaire 						
Initial Teacher Training Students	M	 prior to entering the school building. Complete a visitor health questionnaire when they first start at the school. -Allocated a class/year group to work with within the school. 	 shown how to seconds and ac hygiene. Shown welf Staff members. Students rem of COVID-19 are Each student to COVID-19 risk a - Students to infany underlying here 	o receive a copy of th	for 20 iratory ble to ptoms he y have t need	L	SLT-As required	
10.Maintaining infection COVID-19 spreading from person to person within the school building	Control /h	 Guidance followed for the cleaning of non health care settings. Cleaning schedule in place during the school day and at the end of the school day. Spillage policy in place. 	- Where post cleaning team school day to c removal of was where need iden	sible a member c to be present durin arry out spot cleanin ste from the schoo tified. e the information ava	ng the ng and ol site,	M	Head teache On going	r-
			H&S Manual School BJ	Form COVID-19 Risk Assessment	Version 1.3	Issue Date Sept 2020	Next Review July 2023	

Hazards / issue	Risk rating H/M/L (before)	Controls already in place	Further Action required	Risk Rating H/M/L (after)	By Whom & When
		 Pupils taught how to wash their hands by staff members. Pupils that need support to wash their hands are supported by a member of staff. Where need identified hand sanitiser be made available to staff and pupils. Pupils are supervised throughout the school day to wash their hands for 20 seconds by staff members, throughout the school day. Staff follow the guidance provided Hands are dried following handwashing Where hand washing facilities are limited due to the number of pupils, hand sanitiser stations have been located in identified areas. Pupils are supervised when accessing the hand sanitizer. Handwashing posters located in pupil and staff toilet areas and in the classroom areas. Pupils and Staff follow the 'Catch it, Bin it, Kill it', guidance and avoid touching their faces, noses etc. practice followed whilst at school. Catch it, bin it, kill it posters located in pupil, staff toilet areas and around the school site. Pupils taught to cough and sneeze into their elbow and away from the direction of other pupils and staff. Staff and Pupils are directed to wash their hands before and after eating and following coughing and sneezing and where additional need identified. Pupils and Staff ensure that they thoroughly dry their hands. Infection Control Risk assessment in place to manage other biological hazards within the school community. 	 from <u>eBug website</u> Staff to take responsibility for their own personal hygiene throughout the school day. Waste bins to be emptied throughout the school day and placed in the external bin store. The Caretaker to raise any stock level concerns with the Head teacher in relation to equipment/chemicals etc. Where need identified pupils to eat their lunches in their classrooms. Classroom surfaces to be cleaned if classroom used as a dining area. All bins emptied at the end of each school day and placed in the external bin store. Parents advised to ensure that pupils wash their hands when they return to the home environment. 		
		H	&S Manual Form Version	Issue Date	Next Review P

H&S Manual	Form	Version	Issue Date	Next Review	Page
School BJ	COVID-19 Risk Assessment	1.3	Sept 2020	July 2023	23/61

Hazards / issue	Risk rating H/M/L (before)	Controls already in place	Furthe	r Action required	Risk Rating H/M/L (after)	By Whom & When
		 Cleaning products readily available in the immediate area of the classroom/toilet areas for spot cleaning. 				
		 Pupils encouraged throughout the school day to socially distance themselves from staff and other pupils. 				
		- Staff socially distance themselves from one another.				
		 Hard surfaces and key touch point areas, such as doors, door furniture, light switches and handrails are disinfected rather than simply cleaned on a frequent basis. 				
		- Communal fridge doors, kettles, toasters and microwave doors etc and water cooler handles are included in the daily routine cleaning carried out by identified staff.				
		- Toilet and hand washing facilities are adequately stocked with soap, hand towels, toilet rolls and that the waste bins are emptied each day and taken out to the external bins.				
		 Staff and pupils wash their hands/apply hand sanitiser at the end of the school day 				
		 Where available windows to be opened in corridor areas/school halls during the school day to allow natural ventilation. 				
		-Windows and doors opened and closed throughout the school day.				
		<u>-Mechanical ventilation used in conjunction</u> with natural ventilation. DCC guidance on ventilation is available on the Extranet.				
		- Cleaning schedules have been made available to schools and are available on the Extranet.				
		- COSHH assessments in place and shared with staff where need identified. Staff wear appropriate PPE when carrying out cleaning activities.				
	1		L&S Manual	Form	Version Issue Da	e Next Review P

H&S Manual	Form	Version	Issue Date	Next Review	Page
School BJ	COVID-19 Risk	1.3	Sept 2020	July 2023	24/61
	Assessment				

Hazards / issue	Risk rating H/M/L (before)	Controls already in place	Further Action required	Risk Rating H/M/L (after)	By Whom & When
		- Staff read the labels of chemicals/substances used to clean surfaces prior to use.			
Maintaining infection control in the Classrooms and during break periods	H	 Additional areas changed into areas that can be used during the lunch period e.g. libraries, dance studios where need identified. All teachers and other staff can operate across different classes and year groups in order to facilitate the delivery of the school timetable. Staff workstations in classrooms set out ensuring that social distancing measures are in place within classrooms. Where job shares occur, staff have their own resources for the school day and workstations cleaned following use. Where staff members are teaching in different classrooms around the school site hand sanitiser stations located in each classroom. Cleaning products available to staff members to clean staff workstations. Staff always maintain social distancing with other staff members Classroom areas in use have items that are none essential removed to allow a larger floor space to help promote social distancing. Soft furnishings, toys etc. around the classroom to be relocated during the phased opening of the school. Windows and doors are opened to allow natural ventilation during the school day. Cleaning products readily available in the immediate area of the classroom/toilet areas for spot cleaning. Rota in place for lunchtime and break time periods. 	 Staff to be provided with sufficient time between class lessons to allow handwashing/hand sanitising to take place. Where need identified pupils to be issued with a stationery pack and exercise book that is specific to them. The Governing body of the school are to be informed of Staff members and Parent/Carers concerns. Consideration be given to the nursery and reception class areas to continue to set up activity box for each school day. Activity boxes are to be removed from the area and cleaned. Pupils/Parents/Carers continually reminded that pupils bring in filled water bottles each day. Water jugs can be used to top up water bottles. Pupils are to remove the top from the water bottle and place the water bottle, staff are to hold the water whilst topping up the water bottle. The water bottle is to be wiped with an anti-bacterial wipe. Consider that where mixing into wider groups for specialist teaching, wraparound care and transport has to take place pupils are able to maintain social distancing and endeavor to prevent physical contact between pupils. Where such groups are needed to be 	Μ	Head teacher Staff-On Going Head teacher Staff

H&S Manual	Form	Version	Issue Date	Next Review	Page
School BJ	COVID-19 Risk	1.3	Sept 2020	July 2023	25/61
	Assessment				

Hazards / issue	Risk rating H/M/L (before)	Controls already in place	Further Action required	Risk Rating H/M/L (after)	By Whom & When
		 Timetable reviewed to reduce the need for pupils to move about the building. Wet play activity boxes available in each classroom. Outdoor activities to be carried out on a rota basis to ensure social distancing. Where possible teaching activities to be carried out in the outdoor areas of the school. Where classrooms and halls are occupied doors can be propped open to allow natural ventilation. Where classrooms/halls are unoccupied doors are to be closed. Nursery/Reception indoor/outdoor areas set out each day to provide adequate space for staff and pupils. Robust cleaning regime in place in the Nursery/Reception area. Waste bins located in classroom/hall areas and emptied at the end of the school day. Water fountains taken out of use around the school site. Pupil face to face working limited to 15 minutes. Where pupils require support from a Staff member or TA support to be given side on and not face to face. Hand sanitizer stations located around the building where need identified. Cleaning schedules have been made available to schools and are available on the Extranet. 	formed ensure that robust hand washing guidance is followed and Pupils and Staff follow the 'Catch it, Bin it, Kill it', guidance and avoid touching their faces, noses etc. practice followed whilst at school.		

H&S Manual	Form	Version	Issue Date	Next Review	Page
School BJ	COVID-19 Risk	1.3	Sept 2020	July 2023	26/61
	Assessment				

Hazards / issue	Risk rating H/M/L (before)	Controls already in place	Furthe	r Action required		Risk Rating H/M/L (after)	By Whom & When
11.Pupils and Staff wo	orking in ide	ntified bubbles/groups					-
EYFS	H	 EYFS work in bubbles. Stringent handwashing procedures in place. Where pupils are unable to wash their hands, they are supported to do so. EYFS can access public spaces e.g. parks ensuring that 2 metre distance from other people can be maintained. Risk assessments completed for accessing the local community Cleaning schedule in place for am/pm sessions. Identified area in place where personal care activities carried out. Areas are cleaned following use. Staff wear the usual PPE worn when providing support with personal care. Personal care risk assessments in place where need identified and required PPE considered as part of the risk assessment. 	minimize mixing example where t different age gro apart as much as	bagged where napp	ce, for oms for groups	Μ	Head teache
		- Where possible Staff socially distance when working together.				M	Head teache
Wrap around care	Н	 Current guidance advises that wrap around care can re-commence. School based care-Groups and bubbles that pupils are in during the school day must be consistently be maintained within the wrap around setting. Social distancing of pupils and staff is maintained. 	 wrap around car are to provide their COVID-19 in provider employs legally required to their website. Consider that has to take place maintain social of 	e providers are provi e on the school site, e school with a copy risk assessment. If th s 50 or more staff, the o publish the document t where wraparound e pupils are able to listancing and Staff yent physical contact	they of ey are ent to care	IVI	neau teache
		Г і	I&S Manual	Form	Version	Issue Date	Next Review
			School BJ	COVID-19 Risk Assessment	1.3	Sept 2020	July 2023

Hazards / issue	Risk rating H/M/L (before)	Controls already in place	Further Action required	Risk Rating H/M/L (after)	By Whom & When
			 between pupils. Mixed groups are to be closely supervised. Where such groups are needed to be formed ensure that robust hand washing guidance is followed and Pupils and Staff follow the 'Catch it, Bin it, Kill it', guidance and avoid touching their faces, noses etc. practice followed whilst at school 		Staff/Provider
Maintaining Year Group bubbles to reduce transmission of COVID-19	H	 Staff move to classrooms to reduce whole school movement around the building. Staff workstations are positioned at the front of the classroom, socially distanced from pupils. Where possible desks placed in rows facing the front of the classroom. Pupils kept in consistent groups/bubbles. Pupils are supported to maintain distance and not touch staff and their peers where possible. SLT will continue to walk around the school, particularly at times when transitions are at a minimum. Classrooms have a demarcation area on the floor where no pupil, furniture or equipment will be placed, enabling leaders to enter the classroom, speak to pupils observe learning and generally be present around the school Pupils taught in identified classrooms, lesson subject movement is limited throughout the school day. Classroom based resources, such as books and games, are used and shared within the bubble /group. Activity boxes pre-prepared where possible 	Primary Schools to consider - Stagger the start times for year groups to ease congestion at the start and end of the school day	L	Head teacher

H&S Manual	Form	Version	Issue Date	Next Review	Page
School BJ	COVID-19 Risk	1.3	Sept 2020	July 2023	28/61
	Assessment				

Hazards / issue	Risk rating H/M/L (before)	Controls already in place	Further Action required	Risk Rating H/M/L (after)	By Whom & When
		 for each day. Boxes removed at the end of each day and put aside for 48 hrs./cleaned as required. Classroom resources included in the cleaning schedule for each class. Movement limited where possible to key times-Break times/Lunch times and specialist subject areas. Cleaning schedules have been made available to schools and are available on the <u>Extranet.</u> 			
12.Impact of pupils and	staff mov	ing about the building/school site			
Moving about the building/school site-Covid- 19 transmission	Μ	 Clear direction given to parents via the school's communication links for the start and end of the school day. Rota in place for break times and the lunchtime periods to reduce the flow of pupils in the corridor areas. Where need identified some pupils will eat their lunch in their classrooms. Rota in place to access the outdoor play areas at the school. Alternative external routes to be adopted to access outdoor play areas etc. Social distancing measures adhered to where possible by staff. Posters in place reminding pupils to maintain social distancing. One-way systems where possible put in place on stairways and corridors. Pupils and staff advised to stick to the lefthand side of corridor areas. Consideration be given to placing directional signs around the 	 Movement about the building monitored throughout the school day. Rota's changed where need identified. Cleaning schedule in place for corridor areas doors etc. 	L	Head teacher- On Going

H&S Manual	Form	Version	Issue Date	Next Review	Page
School BJ	COVID-19 Risk	1.3	Sept 2020	July 2023	29/61
	Assessment				

Hazards / issue	Risk rating H/M/L (before)	Controls already in place	Furthe	er Action required		Risk Rating H/M/L (after)	By Whom & When	
		 school site. Pupils supervised by Staff members when moving about the building. Pupils supervised Hand sanitizer dispensers located around the school site, including where need identified in classroom areas. Use of hand sanitizer supervised by Staff members. Cleaning schedules have been made available to schools and are available on the Extranet. 						
Lifts	М	 Lift to be operational only where necessary Reduce maximum occupancy to two people. Occupants to stand next to each other but ensuring that they are not touching. Hand sanitizer station located at the entrance/exit points of the lift. Lift entrance/exit points have a demarcation area on the floor, so that social distancing can be maintained when accessing the lift. Cleaning schedules have been made available to schools and are available on the <u>Extranet.</u> Which include the lift. 				L		
Access to Welfare facilities for Staff and Pupils	М	 Staff supervise pupils when washing their hands in the toilet areas/sink areas. Cubicles in place. Urinals taken out of use/l instruction given to pupils how to safely use them. Toilet facilities cleaned at regular intervals throughout the school day (door handles, toilet cubicle locking mechanisms and flushers). 	 staff where need Consider pla the staff toilet ar out spot cleaning e.g. anti-bacteria Where extern 	cing cleaning produc eas so that staff can g after using the facili al wipes in toilet cubic al agencies are supp y identify toilet faciliti	ts in carry ties cles. orting	L	Premises Management As required	-
]	H&S Manual	Form	Version	Issue Date	Next Review	F
			School BJ	COVID-19 Risk Assessment	1.3	Sept 2020	July 2023	6.5

Hazards / issue	Risk rating H/M/L (before)	Controls already in place	Furth	er Action required	Risk Rating H/M/L (after)	By Whom & When
		 Staff and pupil toilet facilities cleaned following break and lunch periods. Lunch time and breaktime rota in place for staff accessing the staff room area Consideration be given to additional eating spaces created within the school e.g. library, activity hall. Windows are opened in the staff room when it is occupied by staff members. Position of furniture within staff room areas reviewed to ensure social distancing. Cleaning schedules have been made available to schools and are available on the <u>Extranet.</u> Where agencies are supporting the school clearly identify toilet facilities that they can access. 				
Break and Lunch periods	H	 Menu to be agreed with the kitchen contractor. Ensure that pupil and staff social distancing can be attained. Staggered break times and lunch times agreed for year groups. Pupils directed to wash their hands during break/lunchtime periods. Areas zoned off for use by specific year groups/bubbles. Where possible seating to be allocated to pupils to ensure bubbles can be tracked when in the dining hall. When congregating in halls etc, doors and windows are opened to allow natural ventilation. Outdoor areas accessed as much as possible. Areas zoned off for use by specific year groups/bubbles. Spot cleaning carried out. 	bubbles - Classro	n to eat lunch in class oms cleaned when children ished eating.	L	Head teacher

H&S Manual	Form	Version	Issue Date	Next Review	Page
School BJ	COVID-19 Risk	1.3	Sept 2020	July 2023	31/61
	Assessment				

Hazards / issue	Risk rating H/M/L (before)	Controls already in place	Further Action required	Risk Rating H/M/L (after)	By Whom & When
		 Surfaces are cleaned following each group/bubble use. Cleaning schedule in place following the lunchtime period. Where possible dining hall tables positioned to ensure bubbles of classes are separated by at least 2 meters. Hand santiser /tissue stations to be located in each bubble. For large bubbles ensure that year groups can be clearly identified e.g. the use of lanyards. Staff ensure that where possible they maintain 2 metre social distancing when moving about the area. 			
		·			

H&S Manual	Form	Version	Issue Date	Next Review	Page
School BJ	COVID-19 Risk Assessment	1.3	Sept 2020	July 2023	32/61

Hazards / issue	Risk rating H/M/L (before)	Controls already in place	Further Action required	Risk Rating H/M/L (after)	By Whom & When
		 where need identified. Cleaning schedule in place for the whole school. Where possible social distancing to be maintained. Staff supporting pupil continue to adhere to regular hand washing. 	 cleaned. Where need identified support be sought from the DCC SEND Team and Educational Psychologist Team. Where need identified Staff wearing PPE when supporting pupils reviewed with the Head teacher. 		
Pupil-Challenging behaviours displayed	M	 Pupils with challenging behaviours identified. Where need identified individual risk, assessments/behaviour plans are in place for pupils who demonstrate challenging behaviours. Relevant staff are Team Teach Trained. Where need identified Team Teach techniques are applied, including restraint. General Infection Control risk assessment in place. Staff have received suitable and sufficient training to manage behaviours displayed. 	 Where behaviours exhibited by pupils potentially exposes staff to sputum/bodily fluids staff are advised to change into alternative clothing when arriving at work each day and changing clothing before they leave work. Placing soiled clothing in a pillowcase and washing the clothing when they return home. Staff are advised to shower when they return home from work each day. Where need identified face visors be made available to Staff. Where need identified support be sought from the DCC SEND Team and Educational Psychologist Team. Staff and pupils to wash their hands when safe to do so after a physical restraint has been carried out. Where restraint has had to be carried out review the pupil risk assessment in place. Continually review whether PPE is required when managing challenging behaviours. Where need identified review the Behaviour Policy. Review Team Teach training where 	Μ	Staff-Where need identified. Staff- Immediate Head teacher- As required Staff/Pupils- As required

H&S Manual	Form	Version	Issue Date	Next Review	Page
School BJ	COVID-19 Risk	1.3	Sept 2020	July 2023	33/61
	Assessment				

Hazards / issue	Risk rating H/M/L (before)	Controls already in place	Further Action required	Risk Rating H/M/L (after)	By Whom & When
			need identified-Contact Team Teach trainer provider.		
Pupils absconding from the school site	M	 Security checklist and Policy in place for the school. Home transport Child locks on when transporting pupils in car vehicles to and from home. Where need identified to transport pupils in staff vehicles, driving in the course of work risk assessment completed and child locks are on. Pupils are met from transport vehicles each day by a member of staff working in their group/bubble. Pupils access the building by an identified door and are met by a member of staff. Perimeter gates are secured at the start of the school day. Fob access control around the building Class groups/bubbles agreed, with a suitable number of staff supervising the class. Individual risk assessments in place for pupils who present challenging behaviours and further controls identified. Confusion handles fitted to doors where need identified. Perimeter fencing inspected to ensure the site is secure. Pupils always supervised. 	 Procedures in place should pupils abscond from the school building/site. Home-to school Transport Risk Assessment completed and shared with Transport Contractor and Schools. Where need identified pupil information to be shared with Transport Contractor. 	L	Head teacher Integrated Transport Team- Immediate
Pupils that have an EHCP that require staff support throughout the day	н	 Identified staff work with pupils. Staff wash their hands before and after working with a pupil A space is identified for the intervention to take place, and set up with two separate 	 Staff provide with hand sanitiser that can be kept about their person. Consider the introduction of activity boxes that can be introduced each day and removed and cleaned at the end of each 	L	Head teacher

H&S Manual	Form	Version	Issue Date	Next Review	Page
School BJ	COVID-19 Risk	1.3	Sept 2020	July 2023	34/61
	Assessment				

Hazards / issue	Risk rating H/M/L (before)	Controls already in place	Further Action required	Risk Rating H/M/L (after)	By Whom & When
		 desks placed a suitable distance apart All equipment needed for the child is set up in the space before the start of the session Staff go to the pupil's classroom, standing at the entrance to collect the pupil (not entering the classroom) The pupil follows the staff member (at a distance) to the identified area and returns to class following the intervention in the same way The intervention is provided at a distance where possible. Following the intervention Staff and Pupil wash their hands. After the Pupil has returned to class, the member of staff cleans the desk area and washes any equipment that needs to be used by another pupil. 	day.		
Pupils accessing alternative education provision	Н	 The school has agreed the following control measures with the alternative provision; The school has issued a copy of their COVID-19 risk assessment where the Pupil attends both settings during the week. Any concerns with the identified Pupils health and wellbeing is to be communicated immediately via telephone by the school/alternative provision. The Pupil will wear clean clothing each day when attending alternative provision. Sickness absence procedure in place for pupils. Alternative provision is to make the school aware if the pupil does not attend the setting. 	 The school is to request a copy of the COVID-19 risk assessment for the alternative provisions that Pupils attend. Spot check to be carried out on alternative provision to ensure pupil safety 	L	Head teacher

H&S Manual	Form	Version	Issue Date	Next Review	Page
School BJ	COVID-19 Risk	1.3	Sept 2020	July 2023	35/61
	Assessment				

H - Identified staff supervise the residential setting. - Coronavirus (COVID-19): guidance on Isolation for residential educational settings to be followed. L Head teach Transmission of COVID-19 in the residential setting. - Ber crons and social areas have a separate cleaning schedule in place for the residential setting. - Staff and pupil bedding placed on a boil wash once residential access completed. - School Building checklist to be completed for residential rea. - School Building checklist to be completed. - Staff Angle access completed. - Staff Angle access completed. - School Building checklist to be completed. - Staff Angle access completed. - School Building checklist to be completed. - Staff Angle access completed. - Intervention access completed. - Intervention access completed. - Staff Angle access completed. - Intervention access comp	H - stating optimized stating optimized user resolutions - stating optimized stating optimized user resolutions - Where need identified pupils' access - Where need identified pupils' access - Separate of lowed. - Bed rooms and social areas have a separate cleaning schedule in place for the residential access completed. - Separate cleaning schedule in place of na boil wash noce residential access completed. - School Building checklist to be completed for residential acces. - Statf and pupil bedding placed on a boil wash noce residential access completed. - Statf/Pupils are provided with a list of items they are permitted to have during residential access completed. - School Building checklist to be completed for residential acces. 5.Stupporting pupils during the school day - The school will review groups so that each mail group receiving support is drawn from one class/year group bubble only. - Where such groups are needed to be found and built if guidance is followed and Pupils and Staff follow the 'Cachi, li, lin, it, li, lid, guidance in a diethifted area, where the member of support staff will maintain a distance from the pupils. - Where such during their faces, noses etc. practice followed whilst at school. Intervention groups - The area will be cleaned over lunch, before pupils from another bubble use the area. - Staff members working in this way will work across more than one (sub) phase. - The school will the index over lunch, before pupils from another bubble will be glave the area. - Staff wash their hands between each intervention area. - Staff members working in this	Hazards / issue	Risk rating H/M/L (before)	Controls already in place	Furthe	er Action required		Risk Rating H/M/L (after)	By Whom & When
H - The school will review groups so that each small group receiving support is drawn from one class/year group bubble only. - Where such groups are needed to be formed ensure that robust hand washing guidance is followed and Pupils and Staff follow the 'Catch it, Bin it, Kill it', guidance and avoid touching their faces, noses etc. practice followed whilst at school. M Staff-On going Intervention groups - Unterventions will take place in an identified area, where the member of support staff will maintain a distance from the pupils. - Where such groups are needed to be formed ensure that robust hand washing guidance is followed and Pupils and Staff follow the 'Catch it, Bin it, Kill it', guidance and avoid touching their faces, noses etc. practice followed whilst at school. M Staff-On going Intervention groups - Interventions will take place in an identified area, where the member of support staff will maintain a distance from the pupils. - Where such groups are needed to be formed ensure that robust hand washing guidance is followed whilst at school. M Staff-On going Intervention groups - The area will be cleaned over lunch, before pupils from another bubble use the area. - Staff wash their hands between each intervention group. - Staff wash their hands between each intervention group. - Staff wash their hands between for staff will work across more than one (sub) phase. - Tissue/hand sanitiser station located in the - Tissue/hand sanitiser station located in the	H - The school will review groups so that each small group receiving support is drawn from one class/year group bubble only. - Where such groups are needed to be formed ensure that robust hand washing guidance is followed and Pupils and Staff M Staff-On going • Pupils from each class bubble will be allocated intervention time for either a morning or an afternoon session. - Interventions will take place in an identified area, where the member of support staff will maintain a distance from the pupils. - Where such groups are needed to be formed ensure that robust hand washing guidance is followed and Pupils and Staff M Staff-On going Intervention swill take place in an identified area, where the member of support staff will maintain a distance from the pupils. - The area will be cleaned over lunch, before pupils from another bubble use the area. - Staff wash their hands between each intervention group. - Staff members working in this way will provide interventions across either KS1, lower KS2 or upper KS2: no member of subp phase. - Tissue/hand sanitiser station located in the intervention area.		н	 setting. Where need identified pupils' access residential accommodation. Bed rooms and social areas have a separate cleaning schedule in place for the residential setting. Staff and pupil bedding placed on a boil wash once residential access completed. Staff/Pupils are provided with a list of items they are permitted to have during residential 	isolation for resid to be followed. - Separate risk completed for re - School Build	dential educational set cassessment to be sidential area.		L	Head teacher
Intervention groups Pupils from another bubble will be allocated intervention session. Formed ensure that robust hand washing guidance is followed and Pupils and Staff follow the Catch it, Bin it, Kill it', guidance and avoid touching their faces, noses etc. practice followed whilst at school. going Intervention groups - Interventions will take place in an identified area, where the member of support staff will maintain a distance from the pupils. - Intervention area. - Pupils will bring all equipment they require with them to the intervention area. - The area will be cleaned over lunch, before pupils from another bubble use the area. - Staff members working in this way will provide intervention scross either KS1, lower KS2 or upper KS2: no member of staff will work across more than one (sub) phase. - Tissue/hand sanitiser station located in the	Image: A state of the intervention of the provide intervention of the provide intervention of the provide intervention area. For the state of the provide intervention of the provide intervention of the provide intervention area. formed ensure that robust hand washing guidance and avoid touching their faces, noses etc. practice followed and Pupils and Staff follow the 'Catch it, Bin it, Kill it', guidance and avoid touching their faces, noses etc. practice followed whilst at school. Intervention groups - Interventions will take place in an identified area, where the member of support staff will maintain a distance from the pupils. - Pupils will bring all equipment they require with them to the intervention area. - The area will be cleaned over lunch, before pupils from another bubble use the area. - The area will be cleaned over lunch, before pupils from another bubble use the area. - Staff members working in this way will provide interventions across either KS1, lower KS2 or upper KS2: no member of staff will work across more than one (sub) phase. - Trissue/hand sanitiser station located in the intervention area.	15.Supporting pupils du	ring the s	school day				-	
	H2S Manual Earm Varian Jacus Data Next Pavian	Intervention groups	H	 small group receiving support is drawn from one class/year group bubble only. Pupils from each class bubble will be allocated intervention time for either a morning or an afternoon session. Interventions will take place in an identified area, where the member of support staff will maintain a distance from the pupils. Pupils will bring all equipment they require with them to the intervention area. The area will be cleaned over lunch, before pupils from another bubble use the area. Staff wash their hands between each intervention group. Staff members working in this way will provide interventions across either KS1, lower KS2 or upper KS2: no member of staff will work across more than one (sub) phase. Tissue/hand sanitiser station located in the 	formed ensure the guidance is follow follow the 'Catch and avoid touchi	hat robust hand washi wed and Pupils and S it, Bin it, Kill it', guida ng their faces, noses	ng taff nce	Μ	

H&S Manual	Form	Version	Issue Date	Next Review	Page
School BJ	COVID-19 Risk Assessment	1.3	Sept 2020	July 2023	36/61

Hazards / issue	Risk rating H/M/L (before)	Controls already in place	Further Action required	Risk Rating H/M/L (after)	By Whom & When
		-Where possible tables set out to ensure 2 metre social distancing in place.			
Key Stage 1 Interventions	H	 Interventions are carried out in identified areas of Key Stage 1. Additional spaces identified such as library area, hall etc are cleaned prior to and following interventions. Year 1 pupils will be in class bubbles. Teaching of phonics will require the use of 'bubbles within bubbles', creating small ability-based phonics groups within a year group bubble. Pupils will be split into phonics groups, taught by the two Year 1 teachers, the Year 1 Teaching Assistant and two additional support staff members if need identified. Where a phonics bubble is taught by a member of staff not working within the year group bubble, the group seating arrangements (including that of the staff member) will ensure distancing between the staff member and the children. Staff and pupils will wash their hands prior to joining their phonics group and after the session. Children will have two phonics sessions a day to support catch-up. Initially, only one of these will be with their phonics ability bubble with the other being class-based, to reduce the number of times pupils need to be in sub-groups outside their class bubble. 	- Where such groups are needed to be formed ensure that robust hand washing guidance is followed and Pupils and Staff follow the 'Catch it, Bin it, Kill it', guidance and avoid touching their faces, noses etc. practice followed whilst at school.	L	Staff-On going
Pupils not currently attending the school	L	 Resources available through BBC bitesize and Oak National Academy. See mental wellbeing. 	- Head teacher/SLT are aware of the needs of pupils not currently attending the school.	L	Head teache

H&S Manual	Form	Version	Issue Date	Next Review	Page
School BJ	COVID-19 Risk	1.3	Sept 2020	July 2023	37/61
	Assessment				

Hazards / issue	Risk rating H/M/L (before)	Controls already in place	Further Action required	Risk Rating H/M/L (after)	By Whom & When
16.Subject area needs		 Parents/Carers invited into the school to discuss their concerns/anxieties. Phased returns undertaken where needs identified. Welfare checks carried out with pupils and parent/carers. Relevant agencies informed. 	- Remote education to be made available to pupils not attending the school.		
Equipment needed for specific subject areas	M	 Pupils will have their own pencil cases and books/writing pads required for each subject. Activities planned by subject Leads. Timetable agreed. All <u>Science</u>, DT and Art areas have been pre-checked as per <u>CLEAPPS</u> guidance and are ready for use. Where need identified pre-user, checklists completed. Cleaning schedule in place following the use of equipment. Subject area risk assessments in place. Cleaning schedules have been made available to schools and are available on the <u>Extranet.</u> Cleaning schedule in place for subject areas 	 Ensure that the building checklist is completed. Ensure that where need identified daily inspections are completed prior to work equipment being operated. Where need identified pupils provided with stationery and paper for subject areas. 	L	Premises Management- As required Subject Lead Staff-As required
Classroom resources	н	 Resources that are shared between classes or bubbles, such as sports, art and science equipment are cleaned frequently and meticulously Resources cleaned prior to each group/bubble using them. and always between bubbles, or rotated to allow them to be left unused and out of reach 	 Rotation of resources to be considered to allow them to be left unused and out of reach for a period of 48 hours (72 hours for plastics) before being accessed by different groups/bubbles. Resource boxes to be set up in advance where possible. 	L	Staff-On going

H&S Manual	Form	Version	Issue Date	Next Review	Page
School BJ	COVID-19 Risk	1.3	Sept 2020	July 2023	38/61
	Assessment				

Hazards / issue	Risk rating H/M/L (before)	Controls already in place	Furthe	r Action required		Risk Rating H/M/L (after)	By Whom & When	
		for a period of 48 hours (72 hours for plastics) between use by different bubbles						
PE Activities / Lack of changing room space	H	 PE activities can take place in external areas of the school. Pupils are to be kept in consistent groups/bubbles within year groups. Sports equipment thoroughly cleaned between each use by different individual groups, and contact sports avoided. Outdoor sports prioritized where possible. Large indoor spaces used where it is not, doors are opened to allow ventilation. Maximize distancing between pupils External coaches, clubs and organizations for curricular and extra-curricular activities can resume supporting the school. Class/Year group bubbles maintained for after school clubs/activities. Cleaning schedule in place for PE equipment accessed during the school week. Heads of PE Departments/Co Ordinator to read guidance readily available and identify a programme for the Autumn term. 	school PE kit am PE lessons are t - Consider ide changing facilitie accessed and er measures. - Parents/Care what PE kit pupi - Consideratio the Summer Ter start of Septemb - PE Guidance the phased retur and guidance fro grassroot sport is Physical Educati Trust - Where SLA i risk assessment controls in place shared with the s	ntifying alternative is that can be easily issure safeguarding ers and Pupils advised is should wear to sch in be given to underta im PE programme for er. e available - <u>guidance</u> in of sport and recrea- om <u>Sport England</u> for is available . <u>Association</u> on and the <u>Youth Sport</u> in place PE support a is clearly detailing the for COVID-19 to be	when d ool. aking the <u>on</u> tion <u>on for</u> ort ctivity	L	PE Department	
Music lessons	н	 Lessons can take place where physical distancing can be assured. During lessons position pupils back-to-back or side-to-side, avoiding sharing of instruments, and ensuring good ventilation. Singing, wind and brass playing should not take place in larger groups such as school choirs and ensembles, or school assemblies. Singing, wind and brass instrument playing 	 Current guidance advises; There may be an additional risk of infection in environments where Staff/Pupils are singing, chanting, playing wind or brass instruments or shouting. Where instruments are to be played consideration be given to lessons taking place outside. Consider limiting class sizes to no more than 15 if instruments and singing are to 			M	Music Lead	
			I&S Manual	Form	Version	Issue Date	Next Review	
		S	chool BJ	COVID-19 Risk Assessment	1.3	Sept 2020	July 2023	

Hazards / issue	Risk rating H/M/L (before)	Controls already in place	Further Action required	Risk Rating H/M/L (after)	By Whom & When
		can be undertaken The Music Lead has read the guidance provided by the DCMS for professionals and non-professionals, available at <u>working safely</u> <u>during coronavirus (COVID-19): performing</u> <u>arts</u> .	 take place. Where external agencies provide support request a copy of their COVID-19 risk assessment prior to recommencing activities. Agencies to complete the visitor questionnaire. Agencies to keep a register of the pupils that they interact with, register to be left at the main reception area when they leave the building. Agree activities that will be undertaken. Discuss how bubbles will be maintained. Agree how spot cleaning will be carried out. Agencies to advise if a member of staff has underlying health conditions that need to be taken into consideration. 		
Educational Visits	M	 Domestic (UK) overnight and overseas educational visits at this stage are not permitted at the present time. Guidance is available- <u>coronavirus: travel guidance for</u> <u>educational settings</u>. During the Autumn term, the school can resume non-overnight domestic educational visits. Daily visits are uploaded to the EVOLVE system. Appropriate risk assessments completed Where possible the school is making use of local outdoor spaces. Hand wipes hand sanitizer carried by staff for use during the visit. Controls in place where transport is needed 	 Ensure that pupils are kept within their consistent groups. Ensure that venues accessed are COVID-19 secure. Where transport is in use for educational visits, pupils over the age of 11 should wear face coverings. Activities undertaken by pupils under the age of 11, face masks are to be considered when accessing transport. 	L	Staff

H&S Manual	Form	Version	Issue Date	Next Review	Page
School BJ	COVID-19 Risk Assessment	1.3	Sept 2020	July 2023	40/61
	Assessment				

Hazards / issue	Risk rating H/M/L (before)	Controls already in place	Furthe	r Action required	Н	Risk Rating I/M/L after)	By Whom & When	
		to ensure that class bubbles are maintained.						
Swimming/Water Therapy	н	- Head teachers are aware of the Guidance from Swim England on school swimming and water safety lessons available at <u>returning to pools guidance documents</u>				L		
		- Using changing rooms safely						
17.School Community A	ctivities							
School Assemblies/Worship-Large gatherings	H	- Continue to use digital technology within school in order to maintain a sense of community when large gatherings are not possible.	 Consider Class-based assemblies led by members of the SLT via TEAMS, supervised by Teaching Assistants (if the TA is not part of the class bubble, they will remain. distanced from the class). Consider planning a timetable for class assemblies, story time and whole school assemblies, all involving interaction from different classes, with MS Teams etc. Consider virtual assemblies will take place through the classes. Classes host this on rotation to promote the sense of cross-class links in a safe manner. Therapeutic cross class initiatives through virtual models (video conference in classroom) to bring classes together whilst remaining in their individual bubble classroom. 			L	Head teache	
Outdoor Play Areas/Equipment	м	 Each class groups allocated outdoor portable play equipment which is to be stored in their individual classrooms after use. Rota in place for access to fixed outdoor play equipment, which includes allocation of 	- Where a cleaning regime can't be carried out during the school day. Fixed outdoor play equipment to be taken out of use.				Head teache Aug 2020	r-
			H&S Manual	Form	Version	Issue Date	Next Review	
			School BJ	COVID-19 Risk Assessment	1.3	Sept 2020	July 2023	

Hazards / issue	Risk rating H/M/L (before)	Controls already in place	Further	Action required		Risk Rating H/M/L (after)	By Whom & When
		time to wipe down the equipment.					
		 Where possible a rota to be in place for the whole day/week for the fixed play equipment. 					
		 Fixed play equipment to be wiped down with anti-bacterial spray after each group's use. 					
		 Portable equipment wiped down after each use. 					
		 Cleaning regime in place for outdoor play equipment-Portable and fixed at the end of the school day. 					
18.Welfare facilities aro	und the so	hool site for Staff, Pupils and Visitors				•	<u> </u>
	м	- Staff supervise pupils when washing their hands in the toilet areas/sink areas.	consideration be	ne building is taking given where possible	e	L	Premises Management-
		- Cubicles in place in toilet areas		cilities to specific yea	ar		As required
		- Urinals taken out of use/l instruction given to pupils how to safely use them.	groups, staff and - Ensure that a	visitors. robust cleaning sche	edule		
		- Toilet facilities cleaned at regular intervals	is in place for the	toilet facilities to ens	sure		
		throughout the school day (door handles, toilet cubicle locking mechanisms and flushers).	locks, flush handl	as door handles, cu e/buttons, toilet roll lequately cleaned.	ıbicle		
Use of Welfare facilities for Staff and Pupils		- Pupil, Staff and Visitor Toilet facilities cleaned following break and lunch periods.					
		- Lunch time and breaktime rota in place for staff accessing the staff room area. Staff encouraged to clean as they go when accessing the staff room.					
		staff accessing the staff room area. Staff encouraged to clean as they go when					
		 staff accessing the staff room area. Staff encouraged to clean as they go when accessing the staff room. Windows are opened in the staff room 					
		 staff accessing the staff room area. Staff encouraged to clean as they go when accessing the staff room. Windows are opened in the staff room when it is occupied by staff members. Position of furniture within staff room 					
		 staff accessing the staff room area. Staff encouraged to clean as they go when accessing the staff room. Windows are opened in the staff room when it is occupied by staff members. Position of furniture within staff room areas reviewed to ensure social distancing. 					

H&S Manual	Form	Version	Issue Date	Next Review	Page
School BJ	COVID-19 Risk Assessment	1.3	Sept 2020	July 2023	42/61
	Assessment				

Hazards / issue	Risk rating H/M/L (before)	Controls already in place	Further Action required	Risk Rating H/M/L (after)	By Whom & When
	H	 clearly marked to allow for social distancing and movement in and out of the facilities. Staff encouraged to bring flasks into school for personal use. Alternative space made available to staff for break periods. 	- Staff concerns to be raised with the	L	Head teacher
Personal care		 Personal care takes place in identified toilet areas within the school. PPE readily available in toilet areas. Staff wear appropriate PPE when carrying out personal care tasks. Resources required to support personal care readily available. Face visors available to staff where need identified. Where windows are available, they are opened whilst personal care taking place. Area cleaned after each use. Included in the cleaning schedule for the school. Most staff in education, childcare and children's social care settings will not require PPE beyond what they would normally need for their work, even if they are not always able to maintain a distance of 2 metres from others. PPE is only needed in a very small number of cases if e.g. A child, young person or learner already has routine intimate care needs that involve the use of PPE, in which case the same PPE should continue to be 	Head teacher Where nappy bins are not present waste to be double bagged and placed in lidded bins.		

H&S Manual	Form	Version	Issue Date	Next Review	Page
School BJ	COVID-19 Risk	1.3	Sept 2020	July 2023	43/61
	Assessment				

Hazards / issue	Risk rating H/M/L (before)	Controls already in place	Further Action required	Risk Rating H/M/L (after)	By Whom & When
		used.			
19. Pupils with first aid/	medicatio	n			
Personal Protective Equipment (PPE)	M	 DCC have provided each school/setting with a PPE starter pack. Tasks have been identified within the school that would require staff wearing PPE; First aid, supporting pupils with personal care, cleaning activities where need is identified and potentially when a staff member/pupil is symptomatic of covid-19. Staff follow good hand washing practice prior to wearing PPE. Individual risk assessments in place for pupils who have special educational needs / challenging behaviours/require support with personal care. 	 Ensure that the school maintains a stock of disposable gloves/aprons and face masks. Contact your usually PPE supplier any concerns are to be raised with the Health and Safety Team-<u>hsteam@durham.gov.uk</u> and 03000 263430. Staff wishing to wear PPE whilst in the school building are to discuss their concerns/wishes in the first instance with the Head teacher. Where staff are supporting pupils, who present challenging behaviours and pupil individual risk assessments are in place., PPE requirements to be discussed with staff to ensure their safety. 	L	Head teacher- On going Staff-Where need identified Staff-Where need identified
First Aid Provision and support with medication	м	 DCC have provided each school/setting with a PPE starter pack. First Aid risk assessment in place Identified Staff are first aid trained. Staff are aware of the procedure to follow should they need to undertake <u>CPR</u> Head teachers are aware of the current <u>guidance</u> regarding Paediatric First Aid 	 Review the First Aid Risk Assessment. Gloves and first aid items used to be double bagged and placed in the waste bn. Waste bins emptied throughout the school day. Ensure that a stock of disposable gloves are available for staff use. Review when staff members last 	L	Staff-On going

H&S Manual	Form	Version	Issue Date	Next Review	Page
School BJ	COVID-19 Risk	1.3	Sept 2020	July 2023	44/61
	Assessment				

Hazards / issue	Risk rating H/M/L (before)	Controls already in place	Furthe	er Action required		Risk Rating H/M/L (after)	By Whom & When
		 Trained Staff in EYFS Settings point 7.2. Fully stocked first aid boxes located around the school site and in the vicinity of classrooms in use Staff to wash their hands prior to administering first aid Staff to wear disposable gloves when providing first aid support. No other additional PPE is required unless the pupil is symptomatic. Staff to wash their hands after providing first aid support. Medication policy in place. Staff to wash their hands prior to and following support with medication. Where pupils have medical needs Individual Health Plans reviewed prior to them returning to school. Medication stored in a dedicated area. Identified staff support pupils with medical needs. 	available on the - Review wher received medica	d Training ,guidance i HSE website. In staff members last tion training. Concern e school nurse in the	ns to		
Congestion at the exit gates around the school site	м	 Pupils/Staff will wash their hands before they leave the school site. Pupils advised not to congregate at exit doors and gates. Pupils supervised to ensure that they leave the school site swiftly and not in gangs. Where staff have had to change into clothing when they arrived at the school, they are to change out of clothing and place clothing in a pillowcase before leaving. Water bottles and lunch bottles taken home from school each day Only one Parent/Carer permitted to collect their child from the school site. Parents/Carers to ensure that they follow 	date who will be school. - Parents/Care pupils wash their home from scho - Parents/Care bottles are to be	ers advised that water thoroughly washed a ed over with anti-bact	from that rive r	L	Parents/ Carers-On Going
			I&S Manual School BJ	Form COVID-19 Risk Assessment	Version 1.3	Issue Date Sept 2020	Next Review July 2023

Hazards / issue	Risk rating H/M/L (before)	Controls already in place	Further Action required	Risk Rating H/M/L (after)	By Whom & When
		 social distancing. Parents/Carers directed to leave the school site immediately once they have collected their child. Staff control the flow of pupils leaving the school building to encourage social distancing. Year 6 permitted to walk home from school but are reminded to socially distance. Gates are secured to the school site at the end of the school day. Gates and entrance doors are included in the cleaning regime at the school. Pupils and staff reminded to maintain social distancing when supervising pupils off the school site. 			
20.Mental Wellbeing Staff Wellbeing	M	 Staff have been provided with Public Health England <u>Guidance for the public on the</u> <u>mental health and wellbeing aspects of</u> <u>coronavirus (COVID-19).</u> Staff have been provided with <u>COVID-19</u> <u>mental health link</u> Staff receives sufficient breaks during the school day. Staff encouraged to leave the school site shortly after the end of the school day. The <u>Education Support Partnership</u> provides a free helpline for school staff and targeted support for mental health and 	 Staff members with health concerns to speak with the Head teacher in the first instance if they have concerns regarding returning to school. Where need identified staff are to be referred to the DCC Occupational Health Team-occhealth@durham.gov.uk Staff to be reminded of the counselling services available to all DCC staff-<u>Health Assured</u> on 0800 716017. Staff workload monitored by the SLT. HR colleagues contacted for support where need identified. 	L	Staff-On- going Head teacher- As required.
		wellbeing	Staff to be made aware of; - MindEd - a free educational resource from Health Education England on children and young people's mental health		

H&S Manual	Form	Version	Issue Date	Next Review	Page
School BJ	COVID-19 Risk	1.3	Sept 2020	July 2023	46/61
	Assessment				

Hazards / issue	Risk rating H/M/L (before)	Controls already in place	Further Action required	Risk Rating H/M/L (after)	By Whom & When
			 Every Mind Matters includes an online tool and email journey which aims to support everyone to feel more confident in taking action to look after their mental health and wellbeing. Bereavement UK and the Childhood Bereavement Network provide information and resources to support bereaved pupils, schools and staff. 		
Pupil Wellbeing	M	 Focused pastoral support in place. Staff have access to- <u>Returning safe and happy and settled.</u> Place2Be-Coronavirus: wellbeing activity. Regular contact made with pupils' parent/carers who are currently not attending the school. Safeguarding Policy in place. Staff report concerns with pupil's behaviour via the usual routes, including Safeguarding. Part of the curriculum for the Autumn term and Spring Term. 	 The school to contact the agencies who regularly support their pupils with social and emotional support. Ensure that staff are aware of the healthy child programme Parents and carers to be made aware of the following agencies; -MindEd - a free educational resource from Health Education England on children and young people's mental health. Rise Above is a website co-created and produced by young people. Every Mind Matters includes an online tool and email journey which aims to support everyone to feel more confident in taking action to look after their mental health and wellbeing. Barnardo's See, Hear, Respond programme, focusing on finding and reaching out to vulnerable children around the country who are experiencing negative impacts on their health and wellbeing, as well as those at risk of harm; and are not being seen by statutory agencies. 		Head teacher Staff-As required

H	H&S Manual	Form	Version	Issue Date	Next Review	Page
5	School BJ	COVID-19 Risk	1.3	Sept 2020	July 2023	47/61
		Assessment				

Hazards / issue	Risk rating H/M/L (before)	Controls already in place		er Action required		Risk Rating H/M/L (after)	By Whom & When	
			Bereavement N information and	UK and the Childhoc etwork provide resources to support schools and staff.	bd			
21.Building Manageme	nt							
General cleaning of the school environment	M	 Carried out where there is an increase in number of staff pupils absent from work A deep clean will be carried out where positive cases. 	purchased ensur been purchased - Staff have rec sufficient training - A work equipr been completed - COSHH and c	eived suitable and g. nent risk assessment	has : has e	L	Head teache Immediate	r-
Ventilation	н	 DCC and <u>HSE</u> guidance followed Natural ventilation used where possible. 	-Ensure testing and inspection is up to date.			L	Head teache	r
Control of Substances Hazardous to health (COSHH).	Н	 -Cleaning products stored away from pupils in the classroom environment. -Use of hand sanitiser supervised by staff members. -All cleaning products clearly labelled and used as directed. -Staff directed to the COSHH assessment in place for the products that they use. 	Extranet.	sessments available on			Premises Management	:
Site Risk Register	М	-School Building checklist completed	- Where need identified Action Plan put in place.				Head teache Oct 2020	r-
Emergency Situations	н	 There is an automatic fire detection system fitted at the school which is tested and inspected on at least an annual basis. In the event of the fire alarm sounding Staff 	completed. - Where need	ing Checklist to be identified Personal cuation Plans put in		L	Premises Manager/ Caretaker SLT/Staff	
			I&S Manual	Form	Version	Issue Date	Next Review	
			ichool BJ	COVID-19 Risk Assessment	1.3	Sept 2020	July 2023	

Main reception and entrance doors around the school.HClear signage in place prompting hand sanitizerIVisitors sign in after they have applied hands anitizerIHead teacher/StaffMain reception and entrance doors around the schoolClear signage in place prompting hand sanitizer when they enter the buildingVisitors sign in after they have applied hand sanitizer when they enter the buildingVisitors sign in after they have applied hand sanitizer when they enter the school buildingVisitors sign in after they have applied hand sanitizer when they enter the school buildingVisitors sign in after they have applied hand sanitizer when they enter the school day. Visitors sign in after they have applied hand sanitizer when they enter the school day. Head teacher/Staff	Hazards / issue	Risk rating H/M/L (before)	Controls already in place	Furthe	er Action required		Risk Rating H/M/L (after)	By Whom & When	
HFor clear signage in place prompting Staff/Pupils /Visitors to maintain social distancing measuresFor visitors are to be advised not to attend the school if they are unwell.teacher/StafMain reception and entrance doors around the school Clear signage in place prompting hand washing/use of hand sanitizer. - Hand sanitizer station in place. - Hand sanitizer when they enter the school building. - Visitors sign in after they have applied hand sanitizer- Visitors are not permitted within the school building. - Visitors sign in after they have applied hand sanitizer- Visitors are not permitted within the school building. - Parents to be encouraged to e-mail or speak with staff over the telephone where they have concerns with day to day school 			 nearest available fire exit. Staff are to monitor the flow of traffic in the corridor areas when evacuating to reduce congestion and bottle necks. Re-entering the building is to be staggered. Staff and pupils are to wash their hands /apply hand sanitizer when they're enter the building. Fire Drills- The DCC Health & Safety Team are advising the following; At present suspend practice fire drill. During a staff meeting complete a desktop fire drill exercise with staff, telling them about the FRA and emergency plan. Document that you have delivered this, as this counts as training. Staff to familiarise the pupils with where the fire exits are and to walk their individual classes to their fire assembly point separately, 	place/reviewed					
with a lidded waste bin. distancing.	entrance doors around the	Η	 Staff/Pupils /Visitors to maintain social distancing measures Clear signage in place prompting hand washing/use of hand sanitizer. Hand sanitiser station in place. Visitors apply hand sanitizer when they enter the school building. Visitors sign in after they have applied hand sanitizer Main reception area spot cleaned throughout the school day. 	 the school if they Visitors well attending the scl Visitors to be coverings are not school building. Parents to be en speak with staff they have conce life. Face to face to be booked in a rooms can be set 	v are unwell. being monitored whe hool. advised that face to permitted within the couraged to e-mail o over the telephone w rns with day to day s meetings with parent advance so that mee	n r here chool ts are ting	L		f

H&S Manual	Form	Version	Issue Date	Next Review	Page
School BJ	COVID-19 Risk Assessment	1.3	Sept 2020	July 2023	49/61
	Assessment				

Hazards / issue	Risk rating H/M/L (before)	Controls already in place	Further Action required	Risk Rating H/M/L (after)	By Whom & When
		 Waste bins emptied at the end of the school day. Signage in place advising the use of facemasks 	- Where electronic signing in screens are in use, the screen is to be cleaned after each use.		
Office areas	H	 The maximum occupancy of the office areas has been calculated to ensure social distancing. Signage in place on office doors indicating the maximum occupancy number. Where possible desks have been placed side by side View panels located in office doors utilised so that the number of staff located in office spaces can clearly be identified. The doors of Offices in use can be wedged open when occupied. Where available, windows are opened whilst the office area is in use. Staff leave their desks as clear as possible so that it can be easily cleaned. Waste bins are lined with a black bag and where possible have a lid. Waste bins are emptied at the end of the school day. Staff undertake other activities that allow them to leave the office areas. Clear desk policy in place in each office area. Cleaning schedules have been made available to schools and are available on the <u>Extranet.</u> 	 Where waste bins do not have lids place an object over the waste bin to act as a lid. None office staff encouraged not access office areas unless essential. 	L	Caretaker/ Premise Manager-On Going.

H&S Manual	Form	Version	Issue Date	Next Review	Page
School BJ	COVID-19 Risk Assessment	1.3	Sept 2020	July 2023	50/61
	Assessment				

Hazards / issue	Risk rating H/M/L (before)	Controls already in place	Further Action required	Risk Rating H/M/L (after)	By Whom & When
Toilet Areas/Personal Care changing facilities	H	 Allocated to identified groups/bubbles of pupils. Cleaned following each use. Waste placed in nappy bins Waste bins regularly emptied, and waste taken to external bin area. PPE readily available for personal care. Most staff in education, childcare and children's social care settings will not require PPE beyond what they would normally need for their work, even if they are not always able to maintain a distance of 2 metres from others. PPE is only needed in a very small number of cases if e.g. A child, young person or learner already has routine intimate care needs that involve the use of PPE, in which case the same PPE should continue to be used. Sanitary bins located in identified areas and have closed lids. SLA in place. 	- Where nappy bins are not present waste to be double bagged and placed in lidded bins.	L	Staff
Meeting Rooms	H	 Timetabled access only Locked and secure when not in use None essential items removed from the meeting rooms. Seating and tables positioned to allow for social distancing Cleaning regime in place following each meeting. Windows opened to allow natural ventilation. -Mechanical ventilation used. 		L	

H&S Manual	Form	Version	Issue Date	Next Review	Page
School BJ	COVID-19 Risk	1.3	Sept 2020	July 2023	51/61
	Assessment				

Hazards / issue	Risk rating H/M/L (before)	Controls already in place	Further Action required	Risk Rating H/M/L (after)	By Whom & When
Catering facilities	Μ	 External Catering contractor has issued the school with a copy of their COVID-19 risk assessment for the kitchen area. Ventilation switched on whilst kitchen staff are in the kitchen. Identified number of staff work in the main kitchen area to ensure social distancing. Staff start times are staggered.to ensure social distancing. Main Kitchen floor space clearly marked to ensure social distancing. Handwashing and hand sanitizer facilities readily available. Handwashing posters located in welfare facilities. Catering staff adhere to hand washing guidelines. Serving hatches provide a natural social distance from pupils. When staff are serving, they stand side by side ensuring social distancing can be maintained. Staff are rotated every 15 minutes when directly serving pupils. Cleaning schedules have been made available to schools and are available on the Extranet. Kitchen deliveries made directly to the kitchen area where possible. Water fountains taken out of use around the school site. None kitchen area. Kitchen staff only move about the building where need identified for serving pupils. 	 School Building checklist to be completed. Catering Contractor/Cook to discuss with the Head teacher what food will be able to be provided to pupils. Menu to be agreed. Where need identified the number of staff in the kitchen area is to be reduced. Contractors that run the kitchen are responsible for completing their own risk assessment to ensure the safety of their staff. 		Premises Management- As required Head teacher- Immediate Head teacher

H&S Manual	Form	Version	Issue Date	Next Review	Page
School BJ	COVID-19 Risk	1.3	Sept 2020	July 2023	52/61
	Assessment				

Hazards / issue	Risk rating H/M/L (before)	Controls already in place	Furthe	r Action required		Risk Rating H/M/L (after)	By Whom & When
Deliveries to the school site	М	 Only essential items are ordered by the school. Identified staff take responsibility for deliveries made to the school. Staff members wash their hands before and after decanting orders and storing them away. Kitchen deliveries are made directly to the kitchen area. On decanting products, products are to be wiped down and stored away. Packaging to be placed in the external bin store. 				L	
Waste Management on the school site	М	 External bin store in place Contractor SLA in place to remove waste materials from the school site. Waste removed from the school building at the end of each day and placed in the designated bin store area. 	- Review refuse collection SLA to ensure that it meets the current needs of the school.			L	Caretaker
External Lettings	М	- Access only permitted outside of school hours.	 Meet virtually with community groups to discuss re accessing the building. Community groups to provide the school with a copy of their COVID-19 risk assessment for the activities they wish to undertake in the school building. 			L	Head teache
Build-up of pedestrian t	raffic/vehi	cle traffic around the school <mark>and its lo</mark>	cal communit	y			
Close contact of adults and children on and outside the school site.	Η	 Pupils reminded not to congregate outside the school gates or on the school site. Social distancing measures are in place on the school site. Parents/Carers are continually reminded to safely park around the school site. Pupils movement onto and off the school 	 Head teacher to remind Parents/Carers not congregate on the school site or around the school site. Where concerns raised by the local community, appropriate action taken. 			L	Head teache
		Гн	&S Manual	Form	Version	Issue Date	Next Review
			chool BJ	COVID-19 Risk	1.3	Sept 2020	July 2023

Hazards / issue	Risk rating H/M/L (before)	Controls already in place	Further Action required	Risk Rating H/M/L (after)	By Whom & When
		site is supervised by staff.			

Please see the Guidance Documents from the Health and Safety Executive, Public Health England, The Government and the NHS and are subject to updates on a continuous basis.

	Guidance for full opening: schools
3	Supporting children and young people with SEND as schools and colleges prepare for wider opening
4	Actions for early years and childcare providers during the coronavirus (COVID-19) outbreak
9	Coronavirus (COVID-19): guidance on isolation for residential educational settings.
1	Further and higher education: coronavirus (COVID-19)
:	Safe working in education, childcare and children's social care settings, including the use of personal protective equipment (PPE)
1	What parents & carers need to know about early years providers, schools and colleges.
	Remote education support.
ļ	Extra mental health support for pupils and teachers
3	Staying alert and safe (social distancing)
9	Coronavirus (COVID-19): test kits for schools and FE providers
CE	xtranet
	Health and Safety COVID-19 file
	H&S Manual Form Version Issue Date Next Review Pa

H&S Manual	Form	Version	Issue Date	Next Review	Page
School BJ	COVID-19 Risk Assessment	1.3	Sept 2020	July 2023	54/61

	Extranet cleaning schedules
	Visitors Questionnaire
	COSHH Assessments
ea	Ith related guidance
	Stay at home: guidance for households with possible or confirmed coronavirus (COVID-19) infection
	NHS Test and Trace
	Staying alert and safe (social distancing)
	Coronavirus symptoms
	NHS Pregnancy and coronavirus.
	The Royal College of Obstetrics and Gynecology (RCOG) has published occupational health advice for employers and pregnant women
	Guidance on shielding and protecting people who are clinically extremely vulnerable from COVID-19
	Face coverings: when to wear one, exemptions, and how to make your own
	Stay at home: guidance for households with possible or confirmed coronavirus (COVID-19) infection
	COVID-19 - 'shielding' guidance for children and young people
	Understanding Coronavirus test results
	What to do if a child is displaying Covid symptoms
ub	ject Area guidance
	PE Guidance-Guidance on the phased return of sport and recreation and guidance from Sport England for grassroot sport

H&S Manual	Form	Version	Issue Date	Next Review	Page
School BJ	COVID-19 Risk	1.3	Sept 2020	July 2023	55/61
	Assessment				

Association for Physical Education and the Youth Sport Trust
CLEAPPS Guidance for subject areas
Working safely during coronavirus (COVID-19): performing arts
Returning to pools guidance documents
HSE Guidance
HSE guidance on working safely.
HSE Ventilation
Health and safety guidance on educational visits
Transport Guidance
Coronavirus (COVID-19): safer travel guidance for passengers
Car sharing and travelling with people outside your

H&S Manual	Form	Version	Issue Date	Next Review	Page
School BJ	COVID-19 Risk	1.3	Sept 2020	July 2023	56/61
	Assessment				

Appendix 1

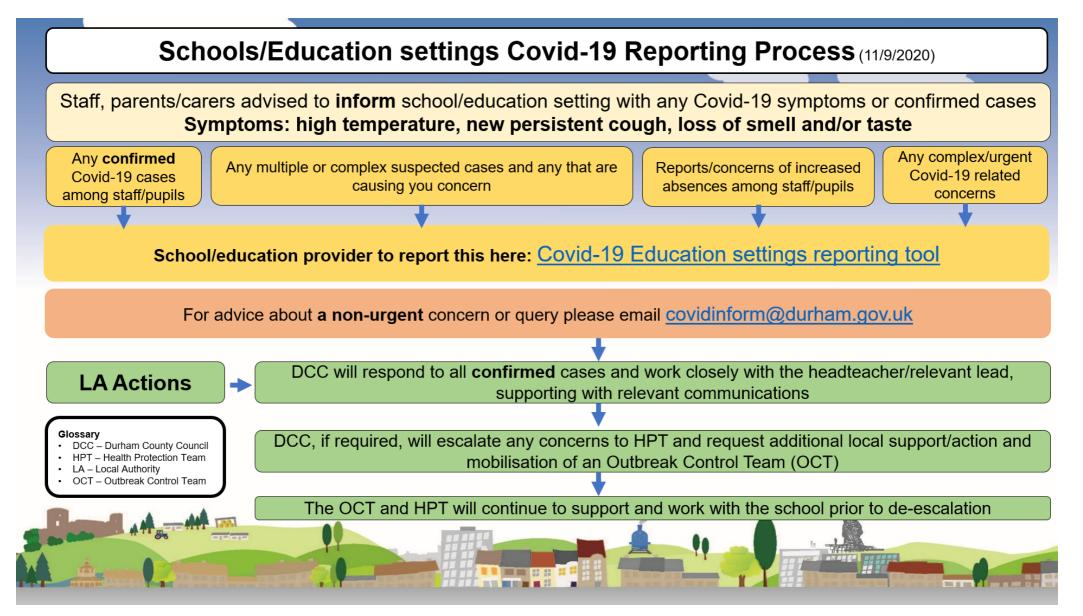
Scenario Flowchart 11.09.20 - Schools must take swift action when they become aware that someone has developed symptoms or has attended and tested positive.

(Please note – guidance documents are regularly updated – please refer to the guidance hyperlinks and information sources for the latest information)

Child/staff develops <u>symptoms in school/setting</u>	Child/staff become	Confirmed case	Cleaning protocols	
Send home, request to arrange testing.	symptomatic at home		Everyone in contact with unwell person must wash hands thoroughly for 20 seconds with soap and running water or use hand sanitiser. Minimum PPE: disposable apron and gloves. Consider additional PPE depending on risk assessment. Wash hands thoroughly for 20 seconds under running water after removing PPE	
Staff to follow 'Employee testing and isolation requirements PDF'	Advise to self-isolate for at least 10 days and <u>arrange to have a test.</u> Household members self-isolate for 14 days.	Report to DCC Public Health team using: Covid-19 Education settings reporting tool Notify Ofsted (Registered EY only)		
Until collected, isolate child behind a closed door, supervise if required. Open window for ventilation. Can't isolate? Move to an area at least 2 metres away from others. Wear PPE if supervisor is less than 2mtrs from child.(see cleaning	Staff to follow 'Employee testing and isolation requirements PDF'	DCC Public Health will advise on next steps around closure of bubbles etc		
protocols) Follow 'Schools/Education settings Covid-19 Reporting Process' flowchart.	Results Negative: Child/staff may return if the NHS criteria_has been met Household can stop self-isolating follow NHS guidance on your test result Positive: Follow 'confirmed case' to report	Follow advice, but as a guide for individuals: Symptomatic:	Areas passed through/minimal time spent/no bodily fluids: usual cleaning routine	
Public Health will monitor the situation or follow up with advice - Follow advice given		self-isolate for at least 10 days from when symptoms started. Household members self-isolate for 14	All touched areas: cleaned and disinfected using disposable cloths/paper roll and disposable mop heads – think one site, or wipe, in one direction.	
Clean and disinfect the areas the child/staff have been in contact with (see cleaning protocols)	If multiple or complex suspected Covid-19 cases	days Asymptomatic: self-isolate for at least 10	When items cannot be cleaned using detergents or laundered, eg, upholstered	
Results Negative: Child/staff may return if the <u>NHS criteria</u> has been met Household can stop self-isolating follow <u>NHS guidance on your test result</u>	inform DCC Public Health team using the <u>Covid-19 Education</u> settings reporting tool	days starting from the day the test was taken. Household members self-isolate for 14 days If symptoms develop during isolation	furniture, steam cleaning should be used. Wash laundry items using warmest water setting and dry items completely.	
Positive: Follow 'confirmed case' - inform DCC Public Health team using the <u>Covid-19 Education settings reporting tool</u> Notify Ofsted – Registered Early Years only	Review cleaning and disinfecting arrangements	period, restart 10 day isolation period from the day symptoms develop Household members self-isolate for 14	Dirty laundry in contact with an unwell person can be washed with other people's items. Do not shake items prior to washing.	
Footnote:	Review risk assessments	days from symptoms appearing	Clean and disinfect anything used for transporting laundry.	
 Staff who have helped someone with symptoms and any pupils in close contact with them do not need to go home to self-isolate. However, they must self-isolate if: they develop symptoms themselves (and must get tested, self-isolate 	Email <u>covidinform@durham.gov.uk</u> •Any media interest •Any other non-urgent concerns you	 Personal waste from individuals with symptoms of COVID-19 and waste from cleaning of areas where they have been (inc PPE, disposable cloths and used tissues): Double bag waste and put in a suitable and secure place and marked for storage until the individual's test results are known. Negative result: dispose of as normal. Positive result: store securely for at least 72 hours before disposal with normal waste. 		
 10 days, household self-isolates 14 days) the symptomatic person subsequently tests positive (self-isolate 14 days) they have been requested to do so by NHS Test and Trace (Follow advice) 	Information sources: <u>Guidance for full opening: Schools</u> <u>Action for early years</u>			
 Family members do not need to self-isolate if the child/staff is at home as part of a closed bubble but not showing symptoms. 	Cleaning in non-healthcare settings Understanding Coronavirus test res What to do if a child is displaying Co			

H&S Manual	Form	Version	Issue Date	Next Review	Page
School BJ	COVID-19 Risk	1.3	Sept 2020	July 2023	57/61
	Assessment				

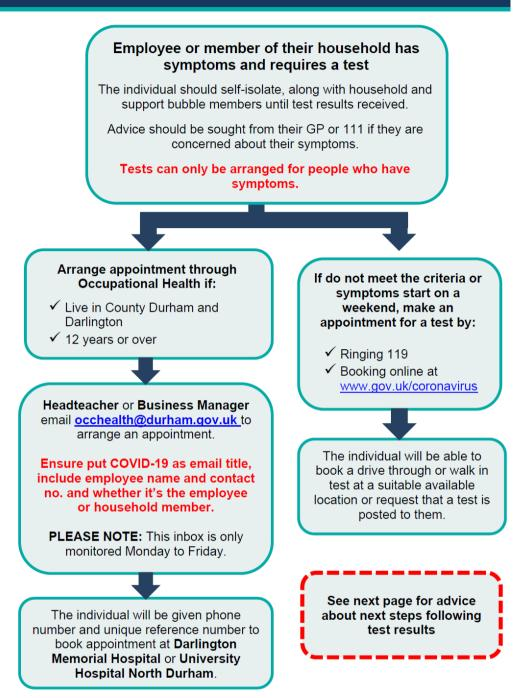
Appendix 2



H&S Manual	Form	Version	Issue Date	Next Review	Page
School BJ	COVID-19 Risk	1.3	Sept 2020	July 2023	58/61
	Assessment				

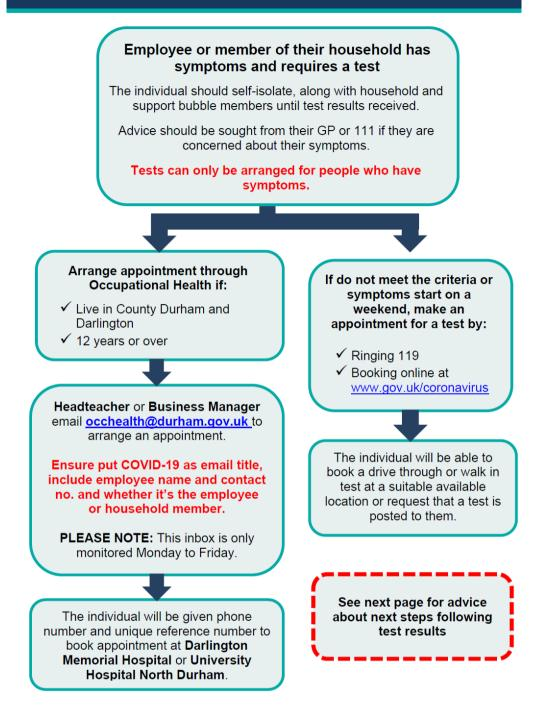
Appendix 3-HR Employee testing and isolation requirements.

Employee testing and isolation requirements



H&S Manual	Form	Version	Issue Date	Next Review	Page
School BJ	COVID-19 Risk	1.3	Sept 2020	July 2023	59/61
	Assessment				

Employee testing and isolation requirements



H&S Manual	Form	Version	Issue Date	Next Review	Page
School BJ	COVID-19 Risk	1.3	Sept 2020	July 2023	60/61
	Assessment				

Symptoms develop without contact from NHS Test and Trace or health professional

POSITIVE RESULT

Employee must isolate for 10 days from start of symptoms (or from date of test if no symptoms)

Other household members must isolate for 14 days from when tested individual started isolating

NEGATIVE RESULT

Employee can stop isolating when:

- Everyone they live with (who has symptoms) tests negative
- Everyone in their support bubble (who has symptoms) tests negative
- They were not told to self-isolate by NHS Test and Trace (see information on next page)
- They feel well

If they have diarrhoea or are being sick, stay at home until 48 hours after they've stopped.

Other household members do not need to isolate

INCONCLUSIVE RESULT

Employee should get another test as soon as possible.

If they had a test because they had symptoms, they should keep isolating. This must be within 5 days of symptoms starting.

If they do not have another test in time, they must self-isolate for **10 days** from when the symptoms started.

If they did not have symptoms, they do not need to self-isolate while they wait for another test.

If individual has symptoms, other household or support bubble members must self-isolate for 14 days from when the symptoms began.

If individual **does not** have symptoms, household or support bubble members don't need to self-isolate.

Symptoms developed following contact from NHS Test and Trace or health professional

POSITIVE	NEGATIVE	INCONCLUSIVE
RESULT	RESULT	RESULT
Employee must continue to isolate for 10 days from start of symptoms even if this means they're self-isolating for longer than 14 days. Other household and support bubble members must isolate for 14 days from when tested individual started showing symptoms.	Employee should continue to self-isolate for the remainder of the 14 day period from when they were last in contact with the person who has coronavirus. Other household and support bubble members can stop isolating if they do not have symptoms.	Employee should get another test as soon as possible. This must be within 5 days of symptoms starting. They should continue to self- isolate for the remainder of the 14 day period from when they were last in contact with the person who has coronavirus. If individual has symptoms, other household or support bubble members must self-isolate for 14 days from when the symptoms

H&S Manual	Form	Version	Issue Date	Next Review	Page
School BJ	COVID-19 Risk Assessment	1.3	Sept 2020	July 2023	61/61